

University of New Mexico

# Assessing IT Projects Success with Extended Fuzzy Cognitive Maps & Neutrosophic Cognitive Maps in comparison to Fuzzy Cognitive Maps

Kanika Bhutani<sup>1</sup>, Megha Kumar<sup>2</sup>, Gaurav Garg<sup>3</sup> and Swati Aggarwal<sup>4</sup>

<sup>1</sup> NIT kurukshetra, Kurukshetra, India. E-mail: kanikabhutani91@gmail.com
<sup>2</sup> Delhi Technical Campus, Greater noida, India. E-mail: meghakumar245@gmail.com
<sup>3</sup> TCS, India. E-mail: gauravgarg2209@gmail.com
<sup>4</sup> NSIT Dwarka, India. E-mail: swati1178@gmail.com

Abstract. IT projects hold a huge importance to economic growth. Today, half of the capital investments are in IT technology. IT systems and projects are extensive and time consuming; thus implying that its failure is not affordable, so proper feasibility study of assessing project success factors is required. A current methodology like Fuzzy Cognitive Maps has been experimented for identifying and evaluating the success factors in IT projects, but this technique has certain limitations. This paper discusses two new approaches to evaluate IT project success: Extended Fuzzy Cognitive Maps (E-FCM) & Neutrosophic Cognitive Maps (NCM). The limitations of FCM like non consideration for non-linear, conditional, time delay weights and indeterminate relations are targeted using E-FCM and NCM in this paper.

Keywords: IT project success factors, Fuzzy Cognitive Maps, Extended FCM, Neutrosophic Cognitive Maps.

# **1** Introduction

IT projects have become so essential that its applications can be seen in every domain of life [1] [2] [3]. The various success factors are time, budget, quality, owner satisfaction, cooperation, etc., among which the most accepted assessment criteria in measuring the IT projects success are: meeting the specification, delivery on time and within budget [4].

A project can be completed on time, within cost and satisfy the given specifications, but if it is not liked and used by the customers then IT project will be a failure[5]. The various causes of failure are poor methodology, overoptimism, complexity, weak ownership etc. [6].Therefore, there is a need to identify the important factors contributing to the success rate of IT projects. In 1986, Pinto and Slevin considered both the internal factors i.e. cost, time and technical specifications and external factors i.e. use, satisfaction and effectiveness, to be the success factors of IT projects [7].

Many researchers [8] [9] have used different techniques to evaluate IT project success factors. Soft computing techniques are equipped to handle uncertainties which are frequent in IT projects, so the authors have experimented with the newly proposed methodology by Vasantha and Smarandache (2003), i.e. Neutrosophic Cognitive Maps for evaluating IT projects success in this paper. A comparative study is conducted where it is shown that NCM methodology is preferred over Fuzzy Cognitive Maps (FCM) mainly because NCM facilitates the computation of indeterminate cause-effect relationships that FCM does not permit.

The NCM based technique of evaluating IT project success has been tested on a small case study: Mobile Payment System Project [10]. The same case study was discussed by Rodriguez-Repiso et al. [10] where they used FCM methodology to evaluate IT project success factors.

FCM methodology has certain drawbacks which are highlighted by researcher Hagiwara [11] .It is proposed in his research that the limitations can be overcome by Extended FCM. The authors used two techniques Extended FCM and NCM and compare their results with the work done by Rodriguez- Repiso et. al.

The remaining of the paper is organised as follows. Section 2 gives the literature review of project success and cognitive maps. Section 3 describes the case study of MPS (Mobile payment system). Section 4, 5 and 6 discusses the FCM, E-FCM and NCM methodology with its implementation on MPS project. Section 7 presents discussion of results. Section 8 outlines the conclusion & future work.

## 2 Literature Review

## 2.1 Project Success

There are various factors that determine the success of a project but a project is said to be successful if it meets the basic three criteria i.e. delivery on time, within budget and meeting the specification [12] [13].

Table 1 gives the compilation of the various prominent factors listed by different researchers that contribute towards the success of project [14] [15] [16] [17].

Success factor	Description
Time	Some respondents noted that the measure of estimated time should include exten- sions and/or reductions due to variations in the original scope of the works, rather than measuring against the original base- line.
Budget	Some respondents noted comparison should be made between agreed project costs, not necessarily the contracted price.
Quality/Specification	Respondents noted that success could be measured by determining "was the pro- ject completed to specifications" or whether the project demonstrated "fitness for purpose".
Owner Satisfac- tion/Meeting Own- er's Needs.	Some respondents stated that owner sat- isfaction is ultimately all that matters and that all other success criteria are subordi- nate to this measure.
Cooperation	Cooperation includes smooth project team coordination, an efficient and har- monious project team, good relations with the owner, no unresolved disputes, and cooperation between stakeholders, authorities, vendors and purchasers.
Risks Managed	Respondents specifically looked for clear risk identification, allocation & manage- ment; risk mitigation; along with only identified risks occurring i.e. no unpleas- ant surprises or crises occurring.
Safety	Safety criteria included safety targets were met or exceeded, a safe project, no accidents, excellent safety record, no accidents or injuries during delivery, and achieving satisfactory safe- ty.

Table 1: Factors for success of project

#### 2.2 Cognitive Maps

The concept of Cognitive Maps was introduced and applied by a political scientist Axelrod in 1976 to rectify those desired states which are unclear [18]. These states are called as ill-structured problems. He developed signed digraphs design to extract the casual assertions of person with respect to certain area and then used them in order to find out the facts of alternative.

It has only two basic types of elements. First are the concepts and second are casual beliefs. In simple term they

are known as nodes & arcs. Nodes describe the behavior of system and can be represented as variables. On the other side arcs are the relationships among the concepts which are either positive or negative. The positive relation means that the effect variable undergoes change in the same direction and negative relation means that the effect variable undergoes change in the opposite direction with respect to the change in cause variable [19].

# 2.3 Fuzzy Cognitive Maps

Kosko introduced the concept of fuzzy cognitive maps (FCM) [20]. It is an extension of cognitive maps consisting of elements (concepts / nodes) which represent the important attributes of the mapped system. FCM is a very simple and effective tool that is used in lots of applications like business [21] [22], banking [23], medical field [24] [25], sports [26], robotics [27], expert systems [28], decision making [29] [30], risk assessment [31].

Fuzzy cognitive maps (FCMs) are more applicable when the data in the first place is an unsupervised one. The FCMs work on the opinion of experts. FCMs model the world as a collection of classes and causal relation between classes.

#### 2.3.1 Basics of FCM

Assume  $C_i$  and  $C_j$  denote two nodes of the FCM. The directed edge from  $C_i$  to  $C_j$  denote the causality of  $C_i$  on  $C_j$  called connections. Each edge in the FCM is weighted with a number {-1, 0, 1}. Assume  $a_{ij}$  is the weight of the directed edge  $C_i C_j$ ,  $a_{ij} \in \{-1, 0, 1\}$ .  $a_{ij} = 0$  if  $C_i$  does not have any effect on  $C_j$   $a_{ij} = 1$  if increase (or decrease) in  $C_i$ 

causes increase (or decrease) in C $a_{ii} = -1$  if increase (or decrease) in  $C_i$ 

- causes decrease (or increase) in  $C_j$ Let  $C_1C_2$ ,  $C_3C_4$ ,  $\cdots$   $C_iC_j$ , be a cycle when  $C_i$ is switched on and if the causality flows through the edges of a cycle and if it again causes  $C_i$ , We say that the dynamical system goes round and round. This is true for any node  $C_i$ , for  $i = 1, 2, \dots, n$ . The equilibrium state for this dynamical system is called the hidden pattern.
- If the equilibrium state of a dynamical system is a unique state vector, then it is called a fixed point. Consider a FCM with  $C_1$ ,  $C_2$ ,...,  $C_n$  as nodes. For example let us start the dynamical system by switching on  $C_1$ .
- Let us assume that the FCM settles down with  $C_1$ and  $C_n$  on, i.e. the state vector remains as (1, 0, 1) $0, \dots, 0, 1$ ) this state vector  $(1, 0, 0, \dots, 0, 1)$  is called the fixed point.
- If the FCM settles down with a state vector repeating in the form  $A_1 \rightarrow A_2 \rightarrow \cdots \rightarrow A_i \rightarrow A_1$ . Then this equilibrium is called limit cycle.

Kanika Bhutani, Megha Kumar, Gaurav Garg and Swati Aggarwal, Assessing IT Projects Success with Extended Fuzzy Cognitive Maps & Neutrosophic Cognitive Maps in comparison to Fuzzy Cognitive Maps

#### 3 Case study on Mobile Payment system

Nowadays people need to make dozens of payments every day. This requires the availability of cash or plastic cards any time and everywhere. Though it is not always easy to have cash available and if the price of the purchase does not exceed a certain minimum value, the plastic cards are not accepted.

The basic idea behind the MPS project is to allow mobile phone users to make small and medium payments using their mobile phones. The user will send SMS to the mobile phone number of the payment recipient. The SMS sent will contain the code given to the user by the system provider of Mobile Payment System; followed by the amount to be paid. This amount of money will be directly debited from the bank account of the user and credited to the bank account associated with the mobile phone number that receives the SMS[10].

Rodriguez-Repiso et.al [10] considered the MPS project and FCM methodology was used to check its feasibility. The authors conducted a survey from 40 individuals belonging to different continents to identify various factors and their degree of importance to MPS project success.

The authors identified following factors that contribute to the success of MPS project [10]:

C1. Ability to store money in your mobile

C2. Avoid using coins (you won't need coins in your pocket as you will use your mobile to

pay)

C3. Less to carry with you

C4. Independence of time and place (subject to the area covered by the network operator)

C5. Getting rid of plastic cards

C6. Convenience

C7. Security

C8. Comfort

C9. Able to make small payments (up to 40 GBP)

C10. Able to make medium sized payments (up to 300 GBP)

C11. Interface easy to use

C12. Direct debiting from account

C13. Ability to pay using a mobile phone in store

C14. Avoid using cash

C15. Possibility of multiple mobile cash accounts to divide own and company purse

C16. Flexibility

C17. Efficiency

C18. Economy

C19. Your phone is always with you

C20. Remote control for everyday things

C21. The cost of the payment for the user is the cost of 1 SMS.

C22. The user does not pay credit/debit card maintenance costs to the bank

C23. The cost of the payment for the shop is the cost of 1 SMS

C24. The bank receives a commission from the network operator processing each payment transaction.

The following steps were broadly executed by Rodriguez-Repiso et.al [10] to check the feasibility of MPS using FCM:-

1) The results of the survey is recorded in Initial matrix of success (IMS). The dimension of the IMS matrix is  $24 \times 40$ , where 24 is the number of success factors and 40 corresponds to the number of experts.

2) The values in the IMS matrix are fuzzified in the interval [0,1] which is recorded in Fuzzified matrix of success (FZMS).

3) The strength of relationship matrix of success (SRMS) was constructed which is a  $24 \times 24$  matrix. The rows and columns of the matrix are the success factors and each element  $S_{ij}$  in the matrix indicates the relationship between factor "*i*" and factor "*j*".  $S_{ij}$  can accept values in the interval [-1, 1].

4) Once the SRMS matrix is completed, some of the data contained in it could be misleading data. Not all success factors represented in the matrix are related, and not always there is a relationship of causality between them. An expert opinion is required to analyse the data and convert the SRMS matrix into the FMS (Final matrix of success) matrix, which contains only those numerical fuzzy components representing relationships of causality between the success factors.

Thus, the model developed in the paper [10] is easy to understand and can be used to evaluate, and test the effect of factors and predict the performance of the MPS system.

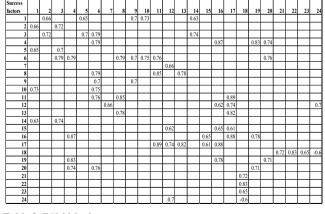
# 4 Working of FCM methodology in MPS

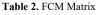
## 4.1 Computation of hidden pattern using FCM

The authors determine the hidden pattern for the FCM methodology used in the MPS project [10] and is described as:

Let  $A_1$  be the initial state vector where  $C_1$  and  $C_{19}$  are in ON state.

D =FCM matrix shown in Table 2 [10].





 $A_1D = (0\ 0.68\ 0\ 0.83\ 0.65\ 0\ 0\ 0\ 0.70\ 0.73\ 0\ 0\ 0\ 0.63$  $0 0.78 0 0 0.71 0 0 0 0) \rightarrow (1 1 0 1 1 0 0 0 1 1 0 0 0 1 0)$  $100110000 = A_2$ 

 $A_2D = (3.39\ 0.68\ 2.16\ 2.44\ 0.65\ 3\ 0\ 0\ 0.70\ 0.73\ 0\ 0\ 0$  $0.63 \ 0.65 \ 1.65 \ 0.88 \ 0 \ 2.32 \ 1.45 \ 0 \ 0 \ 0 \ 0) \rightarrow (1 \ 1 \ 1 \ 1 \ 1 \ 1 \ 0 \ 0)$ 

 $A_3D = (3.39\ 1.4\ 2.95\ 3.23\ 1.35\ 3.79\ 0\ 0.79\ 1.40\ 1.48$ 1.65 1.36 0.82 1.37 1.26 3.18 1.49 0 2.32 2.21 0 0 0 0) →  $(1\ 1\ 1\ 1\ 1\ 1\ 0\ 1\ 1\ 1\ 1\ 1\ 1\ 1\ 1\ 1\ 0\ 0\ 0\ 0) = A_{4}$ 

 $A_4 D = (3.39 \ 1.4 \ 2.95 \ 3.23 \ 1.35 \ 5.34 \ 0.66 \ 2.42 \ 1.40$ 1.48 2.5 1.36 1.6 1.37 1.88 3.18 3.94 0 2.32 2.21 0 0 0  $A_{5}$ 

 $A_5D = (3.39 \ 1.4 \ 2.95 \ 3.23 \ 1.35 \ 5.34 \ 0.66 \ 2.42 \ 1.40$ 1.48 2.5 2.72 1.6 1.37 1.88 3.18 3.94 0 2.32 2.21 0 0 0  $A_6 = A_5$ 

As  $A_6 = A_5$ , so this is a fixed point.

This implies that the concepts  $C_1$  and  $C_{19}$  does not have any effect on concepts  $C_{18}$ ,  $C_{21}$ ,  $C_{22}$  and  $C_{23}$ . This is a saturation point. By making further iterations, there is no change in the results.

### 4.2 Limitations of FCM

There are three important drawbacks in the conventional FCMs [11]:

1) Connections in FCMs are just numeric ones: relationship of two events should be linear.

In MPS [10], the relation  $C_{19} \rightarrow C_4$  is considered as linear.

2) Lack of a concept of time; practically each causal has different time delay.

In MPS [10], the relation  $C_{24} \rightarrow C_{12}$  tends to have some time delay, but is not considered.

3) They cannot deal with co-occurrence of multiple

causes such as expressed by "and" conditions. In MPS [10], the concepts  $C_1$  and  $C_{19}$  can be com-bined to create an overall effect on  $C_9$ , but this idea is not considered and implemented in the system.

The drawbacks of FCM can be overcome by the proposed methodology E-FCM and NCM.

#### **5 EXTENDED FUZZY COGNITIVE MAPS (E-FCM)**

E-FCM has certain features [11]:

1) Weights have nonlinear membership functions.

2) Conditional weights

3) Time delay weights.

Authors have considered features of E-FCM: one nonlinear weight, conditional weight and time delay weight for evaluating the success of MPS [10].

#### 5.1 Non-linear membership functions

The relationship between the concepts is not always linear stating that change in concept  $C_i$  will not always lead to the change in  $C_j$  even if there exists a relation between them. The change occurs till certain limit and after that there will be no/inverse effect.

Consider the relation,  $C_{19}$  (Your phone is always with you)  $\rightarrow C_4$  (Independence of time and place)

This relationship used in MPS [10] always considered linear relationship. Consider a situation, if there is no proper network or the phone is switched off due to low battery, so FCM will not give realistic results. So this relation holds a non-linear relationship which can be represented in E-FCM.

Non-linear activation function i.e. sinusoidal function is used to show non linear relationship. In non linear relation, eq. (1) is used to get the saturation point [32].

$$v^{(k+1)} = f(\rho_1 v^{(k)} + \rho_2 w^T . v^{(k)})$$
(1)

where

$$v^{(k)} = [v_1^{(k)} v_2^{(k)} \cdots v_n^{(k)}]^T$$
 is the state vector

n = number of concepts

k= kth state vector used to derive the succeeding states.

Weight matrix  $W = [W_{ij}]_{n \times n}$ ,  $1 \le i, j \le n$ ,

$$f(v^{(k)}) = [f(v_1^{(k)} \cdots f(v_n^{(k)})]^{\mathrm{T}}.$$
<sup>(2)</sup>

Sinusoidal function is given as,

$$f(x) = 0.5(\sin(\beta x) + 1) \tag{3}$$

where,

$$\beta = \frac{1.5708}{(\rho_1 + \rho_2 || w ||) n^{1/2} M}$$
(4)

 $\beta$  is calculated using  $\rho_1 = 1, \rho_2 = 1, M = 1, n = 24$ (number of concepts). The domain of sinusoidal function is restricted within the range  $\left[-\beta \pi / 2, \beta \pi / 2\right]$  so the value of  $\pi/2=1.5708$  is used in calculation of  $\beta$ . Since classification or logistic regression aims to have 1 and 0 extremities, both sigmoid and sinusoidal functions achieve that. Instead sinusoidal does a better job in that its extremities are absolute instead of being asymptotic.

 $|| w || = \max \text{ Eigen value of } w^T w.$ 

 $\beta$  is calculated as 0.03.

Using eq. (3) in eq. (1) the saturation state is reached. Initially, the state of the concepts is taken as the average i.e.

$$C_j = \sum_{i=1}^k C_i / i \tag{5}$$

k =number of experts which is taken as 40 in the paper [10].  $C_i$  is the value given to the concept  $C_j$  by  $i^{th}$  expert. (In the paper, the FZMS matrix gives the value of the concepts given by different experts).

Initially, all the values given to the concepts using eq. (5) are taken at time instant 0. In further iterations eq. (1) is used until saturation state is not reached (saturation means that the concept state vectors at time instant a, matching with the subsequent concept state vectors i.e. from time instant  $a+1,\ldots$ ). The saturation state using the non linear relation is found at instant 4 which is shown in Table 3. Linear membership function is used for all concepts except  $C_4$ . As  $C_{19} \rightarrow C_4$  holds a non-linear relationship so, non-linear membership is used to determine the saturation state of  $C_4$ .

Т	C1	C2	C3	C4	C5	C6	<b>C7</b>	<b>C8</b>	С9	C10	C11	C12
0	0.7	0.7	0.7	0.8	0.5	0.7	0.7	0.8	0.8	0.6	0.9	0.6
1	1	1	1	0.5473	1	1	1	1	1	1	1	1
2	1	1	1	0.5565	1	1	1	1	1	1	1	1
3	1	1	1	0.5567	1	1	1	1	1	1	1	1
4	1	1	1	0.5567	1	1	1	1	1	1	1	1
5	1	1	1	0.5567	1	1	1	1	1	1	1	1
Т	C13	C14	C15	C16	C17	C18	C19	C20	C21	C22	C23	C24
0	0.7	0.7	0.5	0.8	0.9	0.8	0.8	0.6	0.6	0.9	0.6	0.5
1	1	1	1	1	1	1	1	1	1	1	1	1
2	1	1	1	1	1	1	1	1	1	1	1	1
3	1	1	1	1	1	1	1	1	1	1	1	1
4	1	1	1	1	1	1	1	1	1	1	1	1
5	1	1	1	1	1	1	1	1	1	1	1	1

**Table 3.** Results using non-linear relation ( $\alpha$ )

Hence, for handling non-linear relations (like  $C_{19} \rightarrow C_4$ ), FCM would not suffice; rather E-FCM should be used.

# 5.2 Conditional weights

Sometimes, different concepts can affect a single concept, so the concepts can be combined to show the combined effect on the concept which is considered in E-FCM.

In this case AND function is used to represent the combined effect on the concepts, where two or more con-

cepts can together create an overall effect on a particular concept.

In MPS [10], there is a direct connection between  $C_1$ and  $C_9$  (consider  $w_{19}$ ) and  $C_{19}$  is not having a direct connection to  $C_9$ , so authors wanted to show the combined effect of  $C_1$  and  $C_{19}$  on  $C_9$ .

If 
$$C_1$$
 (Ability to store money in your mobile) AND  $C_{19}$ 

(Your phone is always with you ) then  $C_9$  (Able to make small payments) means that if you have mobile with you and you have money too in your mobile then only you will be able to make payments. If any of the conditions in the antecedent part is not true then you will not be able to make payments.

So,

$$C_1, C_{19} \rightarrow C_9$$
 with a proportion  $w_{19} = 0.70/3$ 

Ability to store money in your mobile  $(C_1)$  in the conventional FCM (Table 4) is saturated from time 3, that is why 3 is taken as a denominator.

Т	C1	C2	<b>C3</b>	C4	C5	C6	<b>C7</b>	<b>C8</b>	С9	C10	C11	C12
0	0.7	0.7	0.7	0.8	0.5	0.7	0.7	0.8	0.8	0.6	0.9	0.6
1	1	1	1	1	1	1	1	1	1	1	1	1
2	1	1	1	1	1	1	1	1	1	1	1	1
3	1	1	1	1	1	1	1	1	1	1	1	1
4	1	1	1	1	1	1	1	1	1	1	1	1
Т	C13	C14	C15	C16	C17	C18	C19	C20	C21	C22	C23	C24
0	0.7	0.7	0.5	0.8	0.9	0.8	0.8	0.6	0.6	0.9	0.6	0.5
1	1	1	1	1	1	1	1	1	1	1	1	0
2	1	1	1	1	1	1	1	1	1	1	1	1
3	1	1	1	1	1	1	1	1	1	1	1	1
4	1	1	1	1	1	1	1	1	1	1	1	1

Table 4. Conventional FCM

Now the weight  $W_{19}$  is updated to 0.233 in the weight matrix i.e. FCM Matrix. A change in the weight of the connection between the concepts  $C_1$  and  $C_9$  can be observed when two concepts are combined. The updated weight is shown in Figure 1 and rest of the weights are same as FCM. Authors have combined the results of conditional and non-linear relations which is shown in Table 5.

Using eq.(1),saturation point is calculated, where w is the newly constructed matrix after updating  $W_{19}$  to 0.233.The saturation point is found at instant 4 shown in Table 5, by taking initially the concept states using eq. (5). (5)

Kanika Bhutani, Megha Kumar, Gaurav Garg and Swati Aggarwal, Assessing IT Projects Success with Extended Fuzzy Cognitive Maps & Neutrosophic Cognitive Maps in comparison to Fuzzy Cognitive Maps

Т	C1	C2	C3	C4	C5	C6	C7	<b>C8</b>	С9	C10	C11	C12
0	0.7	0.7	0.7	0.8	0.5	0.7	0.7	0.8	0.8	0.6	0.9	0.6
1	1	1	1	0.5473	1	1	1	1	0.5267	1	1	1
2	1	1	1	0.5565	1	1	1	1	0.5289	1	1	1
3	1	1	1	0.5567	1	1	1	1	0.5289	1	1	1
4	1	1	1	0.5567	1	1	1	1	0.5289	1	1	1
5	1	1	1	0.5567	1	1	1	1	0.5289	1	1	1
Т	C13	C14	C15	C16	C17	C18	C19	C20	C21	C22	C23	C24
0	0.7	0.7	0.5	0.8	0.9	0.8	0.8	0.6	0.6	0.9	0.6	0.5
1	1	1	1	1	1	1	1	1	1	1	1	1
2	1	1	1	1	1	1	1	1	1	1	1	1
3	1	1	1	1	1	1	1	1	1	1	1	1
4	1	1	1	1	1	1	1	1	1	1	1	1
5	1	1	1	1	1	1	1	1	1	1	1	1

**Table 5.** Results using non-linear relation ( $\alpha$ ) and conditional weight ( $\beta$ )

Normally in real world problems both non-linear relationship and conditional weights are observed, so for such cases E-FCM is a better choice to find the hidden patterns as shown in Table 5.

## 5.3 Time delay weights

In E-FCMs, total input to node  $C_j$  at time t can be expressed as,

$$net_{j} = \sum_{i=1}^{k} w_{ij} (C_{i}(t - delay_{ij})) C_{i}(t - delay_{ij})$$

where,  $C_j(t)$  is a causal concept at time t,  $w_{ij}(.)$  is a weight function from concept  $C_i(t)$  to concept  $C_j(t)$ , and  $delay_{ij}$  is a time delay from causal concept  $C_i(t)$  to concept  $C_i(t)$  and k =number of concepts [11].

The relation between  $C_{24}$  and  $C_{12}$  has been discussed in MPS [10], but it is quite evident that this relation will incur some time delay, which was not considered in MPS [10].

The relation  $C_{24}$  (The bank receives a commission from the network operator processing each payment transaction)  $\rightarrow C_{12}$  (Direct debiting from account) has some time delay, i.e. by the time the bank receives a commission from the operator, debiting takes place but the debiting and its changes to the account takes place after a certain amount of delay.

By using eq. (6) the state of concept  $C_{12}$  (since the time delay effect is on  $C_{12}$  and delay taken is 1 min) is calculated and the rest of the concept values are calculated using eq.(1) which is same as the values in Table 5. The

Т	C1	C2	C3	C4	C5	C6	<b>C7</b>	<b>C8</b>	С9	C10	C11	C12
0	0.7	0.7	0.7	0.8	0.5	0.7	0.7	0.8	0.8	0.6	0.9	0.6
1	1	1	1	0.5473	1	1	1	1	0.5267	1	1	0.5
2	1	1	1	0.5565	1	1	1	1	0.5289	1	1	0.175
3	1	1	1	0.5567	1	1	1	1	0.5289	1	1	0.0214
4	1	1	1	0.5567	1	1	1	1	0.5289	1	1	0.0003
5	1	1	1	0.5567	1	1	1	1	0.5289	1	1	0
6	1	1	1	0.5567	1	1	1	1	0.5289	1	1	0
Т	C13	C14	C15	C16	C17	C18	C19	C20	C21	C22	C23	C24
0	0.7	0.7	0.5	0.8	0.9	0.8	0.8	0.6	0.6	0.9	0.6	0.5
1	1	1	1	1	1	1	1	1	1	1	1	1
2	1	1	1	1	1	1	1	1	1	1	1	1
3	1	1	1	1	1	1	1	1	1	1	1	1
4	1	1	1	1	1	1	1	1	1	1	1	1
5	1	1	1	1	1	1	1	1	1	1	1	1
6	1	1	1	1	1	1	1	1	1	1	1	1

Table 6 shows the saturation state using non-linear, conditional and time delay weights.

**Table 6.** Results using non-linear relation ( $\alpha$ ), conditional weight ( $\beta$ ) and time delay weight ( $\gamma$ )

So, for handling relationships in which a time delay is observed between antecedent and consequent, again E-FCM emerges as a better option for modelling.

### 5.4 Computation of fixed point in E-FCM

Let, E be the E-FCM Matrix which is formulated using three factors: non-linear, conditional and time delay (6)

This E matrix is different from D, with respect to the change recorded in conditional weight, as shown in Table 7.

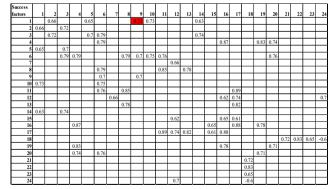


Table 7. E-FCM Matrix

Now the hidden pattern using E-FCM can be calculated as,

 $A_2 E = (3.39\ 0.68\ 2.16\ 2.44\ 0.65\ 3\ 0\ 0\ 0.23\ 0.73\ 0\ 0$  $0\ 0.63\ 0.65\ 1.65\ 0.88\ 0\ 2.32\ 1.45\ 0\ 0\ 0\ 0) \rightarrow (1\ 1\ 1\ 1\ 1\ 1\ 0$  $0\ 1\ 1\ 0\ 0\ 1\ 1\ 0\ 1\ 0\ 0\ 0) = A_3$ 

Hence,  $A_6 = A_5$  we got a fixed point.

This implies that the concepts  $C_1$  and  $C_{19}$  does not have any effect on the concepts  $C_{18}$ ,  $C_{21}$ ,  $C_{22}$  and  $C_{23}$ . Thus, this is a saturation point. By making further iterations, there is no change in the results. The results obtained by E-FCM are same as observed when FCM was used. But the discussion in this section indicates the suitability of deploying E-FCM when non-linearity, conditional and time delay is observed.

### 5.5 Limitations of E-FCM

The drawbacks of FCM are overcome by E-FCM considering non-linear weights, conditional and time delay weights. Though these three aspects are quite frequent and important in the relationships, but indeterminacy is also one of the prominent attribute of any relationship; Example: Consider unemployment and crime rate to be the two main causes of corruption, there may or may not be a possibility that due to unemployment the crime rate will increase, so this relation holds indeterminacy.

Capturing of indeterminacy is not done by FCM and E-FCM. This aspect of indeterminacy in the relationship is tackled using Neutrosophic Cognitive Maps (NCM), which is discussed next.

# **6 NEUTROSOPHIC COGNITIVE MAPS (NCM)**

NCM is an extension of FCM where indeterminacy is included. The concept of fuzzy cognitive maps deal with the relationship between two nodes but it fails to deal with the indeterminate relation. Neutrosophic logic is the only tool, which deals with the notions of indeterminacy. NCM will certainly give a more appropriate result when we deal with unsupervised data, and no relation can be determined between two nodes. NCM applications can be found in medical field [33] [34], social issue [35] and other areas [36] [37].

# 6.1 Basics of NCM [35]

• Let  $C_1, C_2, ..., C_n$  be *n* nodes, and we assume every node is a neutrosophic vector from neutrosophic vector space *V*. A node  $C_i$  will be represented by  $(x_1, ..., x_n)$  where  $x_k$  is zero or one or *I* (*I* is the indeterminate). The concept's state  $x_k =$ 1 means the node  $C_k$  is in on state;  $x_k = 0$  means the node is in off state and  $x_k = I$  means the node state is indeterminate at that time or in that situation.

 Assume C<sub>i</sub> and C<sub>j</sub> denote two nodes of the NCM. The directed edge from C<sub>i</sub> to C<sub>j</sub> denote the causality of C<sub>i</sub> on C<sub>j</sub> called connections. Each edge in the NCM is weighted with a number {-1, 0, 1, 1}. Assume a<sub>ij</sub> is the weight of the directed edge C<sub>i</sub> C<sub>j</sub>, a<sub>ij</sub> ∈ {-1, 0, 1, 1}. a<sub>ij</sub> = 0 if C<sub>i</sub> does not have any effect on C<sub>j</sub> = 1 if increase (or decrease) in C<sub>i</sub> causes increase (or decrease) in C<sub>i</sub>

 $a_{ij} = -1$  if increase (or decrease) in  $C_i$ causes decrease (or increase) in  $C_j$  $a_{ij} = I$  if the relation or effect of  $C_i$  on  $C_j$ is an indeterminate.

- Let  $C_1C_2$ ,  $\overline{C_3C_4}$ ,  $\cdots$ ,  $\overline{C_iC_j}$  be the edges of NCM and the edges form a directed cycle. An NCM is said to be cyclic if it has a directed cycle and acyclic if it does not have any directed cycle.
- If the NCM settles down with a unique neutrosophic state vector, then it is known as fixed point. Assume the NCM with C<sub>1</sub>, C<sub>2</sub>,..., C<sub>n</sub> as nodes. For example let us start by switching on C<sub>1</sub>. Let us consider that the NCM settles down with C<sub>1</sub> and C<sub>n</sub> on, i.e. The state vector remain as (1, 0, ..., 1) this neutrosophic state vector (1,0,..., 0, 1) is known as the fixed point.
- If the NCM settles down with a neutrosophic state vector repeating in the form of  $A_1 \rightarrow A_2 \rightarrow \cdots A_i \rightarrow A_1$ , then this equilibrium is called as limit cycle of the NCM.

# 6.2 NCM Methodology

The MPS is based only on FCM where no indeterminacy relations are considered.

In the paper [10] following indeterminate relations are highlighted:

## $C_1$ (Ability to store money in your mobile) $\longrightarrow C_5$ (Getting rid of plastic cards)

If the user has money in his/her mobile then there may be a possibility that he carries credit card with him/her for making large payments since MPS is designed for small and medium payments.

 $C_{19}$ (Your phone is always with you)  $\longrightarrow C_{13}$ (Ability to pay from mobile in store)

If the user has phone with him/her, still he/she may or may not be able to pay from the mobile because there can be a network problem or may be they don't have enough balance with them, preventing them in making payments.

# $\begin{array}{c} C_{12}(Direct \ debiting \ from \ account) \\ \longrightarrow \ C_7(Security) \end{array}$

The direct debiting from the account may or may not affect security since the information related to risks analysis and management are missing which can lead to indeterminacy.

 $C_{22}(User \ does \ not \ pay \ credit/debit \ card \ maintenance \ costs \ to \ the \ bank \ ) \longrightarrow C_8(Economy)$ 

User does not need credit/debit card for small and medium payments so no maintenance cost for the cards. If the range of payment exceeds medium payment then the user can pay through the card and there will be some maintenance cost to be paid by the user to the bank for card maintenance, hence this relationship is also indeterminate.

# 6.3 Working of NCM

The 'I' factor was introduced in the FCM matrix which is now relabelled as NCM matrix as shown in Table 8. The hidden pattern using NCM was calculated as, N(E) = NCM Matrix shown in Table 8.

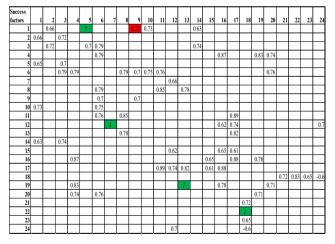


Table 8. NCM Matrix

I = Indeterminacy

The NCM for the MPS project is shown in Figure 1. and its related FCM is shown in paper [10].

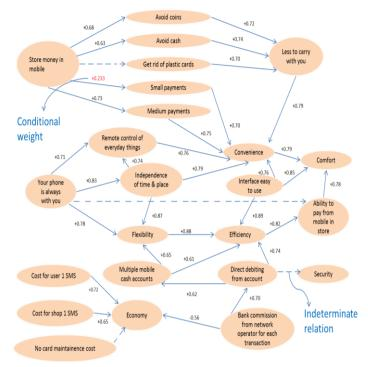


Figure 1. NCM for the MPS project

 $A_2N(E) = (2.74+0.65 I \ 0.68 \ 1.46+0.70 I \ 2.44 I \ 3$ 0 0.78 I 0.233 0.73 0 0 I 0.63 0.65 1.65 0.88+0.82 I 0 2.32 1.45 0 0 0 0)  $\rightarrow$  (1 1 1 1 I 1 0 I 1 1 0 0 I 1 1 1 1 0 1 1 0 0 0)  $= A_3$ 

 $A_4N(E) = (3.39 \ 1.4 \ 2.95 \ 3.23 \ 0.70 + I \ 5.34 \ I \ 2.42$ 0.933 1.48 2.5 1.36 1.6+ I 1.37 1.88 3.18 3.94 0 2.32 2.21 0 0 0 0.70)  $\rightarrow$  (1 1 1 1 1 1 I 1 1 1 1 1 1 1 1 1 0 1 1 0 0 0 1) = A<sub>5</sub>

 $A_5N(E) = (3.39 \ 1.4 \ 2.95 \ 3.23 \ 0.70 + I \ 5.34 \ I \ 2.42$ 0.933 1.48 2.5 2.06+0.66 I 1.6+I 1.37 1.88 3.18 3.94 -0.56 2.32 2.21 0 0 0 0.70)  $\rightarrow$  (1 1 1 1 1 1 I 1 1 1 1 1 1 1 1 0 1 1 0 0 0 1) =  $A_6 = A_5$ 

Here in state  $A_6$  concept 7 is showing indeterminacy, i.e. by making the concepts  $C_1$  and  $C_{19}$  on, concepts with state as 1 shows that they are affected by the factors  $C_1$ and  $C_{19}$ , but  $C_7$  is I that indicates that even if user has

his phone with him and has money in mobile, security factor may or may not be affected, also it can have positive or negative impact.

With the availability of internet facility on mobile phones, there is a chance of some virus attack which may affect the performance of MPS software by making user's device slow or hang. Considering such situation if the user executes a transaction and does not get the confirmation, it may lead to another transaction. Since the previous one was under processing, of which the user was not aware; can make user pay for the same transaction twice. Thus, giving negative influence between  $C_1$  and  $C_{19}$ .

Contrary to this the positive influence between  $C_1$  and  $C_{19}$  can be recorded if the user joins MPS system, he is given a secret code, which he knows it personally and can use it for payments in a secure way.

So the relationship between  $C_1$  and  $C_{19}$  can be either positive or negative; thus reflecting indeterminacy in it.

# **7 DISCUSSION OF RESULTS**

To record the effect of factors  $C_1(Ability to store money in your mobile)$  and  $C_{19}(Your phone is always with you)$  initially the vector is taken as (10000000000000000000000000). The results for different methodologies FCM, E-FCM and NCM and their comparison is shown in Table 9.

Methodolo gy Used	Results	Summary
Fuzzy Cognitive Maps	The hidden pattern calculated was (111111111111111110110001) which shows that there will always be effect on concept 7 i.e. security by the concepts C1 and C19	FCMs measure the existence of causal relation between two concepts and if no relation exists it is denoted by 0. It does not consider non- linear weights, conditional and time delay weights which are the drawbacks of FCM.
Extended- Fuzzy Cognitive Maps	The hidden pattern calculated was (111111111111111110110001) which is same as FCM showing that there will always be effect on security when we hold C1 and C19. Though considering the conditional weight, change in weight [w1,9] is observed.	E-FCM is an extension of FCM that provides option for capturing non-linear, conditional, time delay weights. Though it overcomes the drawbacks of FCM but does not represents indeterminate relations.
Neutrosop hic Cognitive Maps	The hidden pattern calculated was (111111/111111111010001). Results obtained clearly indicates that the effect on concept 7 i.e. security is indeterminate, means that if the user always has phone with him/her and even has money in his mobile, this may or may not lead to secure payments.	NCMs measure not only the existence or non-existence of causal relation between concepts but also allows the representation of indeterminacy in the relations. Hence, NCM model to map the indeterminate relationship which are frequent in real world, thus more realistic results are expected.

Table 9. Comparison of Results

## **CONCLUSION & FUTURE WORK**

Compared to the results of FCM and E-FCM in the MPS project, the hidden pattern showed that security will always be affected as FCM and E-FCM can represent positive, negative or no effect. But, in NCM, security concept is '*I*' depicting that this factor may or may not be affected. NCM provided the option of handling the indeterminate relationship.

Neutrosophic Cognitive Map is an innovative research approach. The concept of NCM can be used in modelling of system success, since the concept of indeterminacy plays role while evaluating project success. This was authors' main aim to use NCMs in place of FCMs. When an indeterminate causality is present in an FCM we term it as an NCM.

As an extension of the presented work, authors project to study the following:

a) More number of parameters can be used to predict the results. Increment in sample size will also lead to give more accurate results.

b) Opinion of different experts can be combined & implemented using Linked FCM & Linked NCM.

#### References

- S. W. Wang, W. H. Chen, C. S. Ong, L. Liu and Y. W. Chuang, "RFID application in hospitals: a case study on a demonstration RFID project in a Taiwan hospital," in *HICSS'06*, 2006, January.
- [2] G. A. Mooney and J. G. Bligh, "Information technology in medical education: current and future applications," *Postgraduate medical journal*, pp. 73(865):701-704, 1997.
- [3] S. Alexander, "An evaluation of innovative projects involving communication and information technology in higher education," *Higher Education Research & Development*, pp. 18(2):173-183, 1999.
- [4] D. Van Der Westhuizen and E. P. Fitzgerald, "Defining and measuring project success," in European Conference on IS Management, Leadership and Governance: Reading, United Kingdom: Academic Conferences Limited, 2005.
- [5] M. El-Masri, "A model of IS project success," ASAC, p. 30(4), 2009, June.
- [6] "Why IT projects really fail," 20 July 2014. [Online]. Available: http://www.cio.com.au/article/533532/why it projects reall

http://www.cio.com.au/article/533532/why\_it\_projects\_reall y\_fail/.

- [7] J. K. Pinto and D. P. Slevin, "Critical factors in successful project implementation," in *Engineering Management*, *IEEE Transactions*, 1987.
- [8] A. Belout and C. Gauvreau, "Factors influencing project success: the impact of human resource management," *International journal of project management*, pp. 22(1):1-11, 2004.
- [9] K. Milis, M. Meulders and R. Mercken, "A quasiexperimental approach to determining success criteria for

projects," in *Proceedings of the 36th Annual Hawaii International Conference*, 2003, January.

- [10] L. Rodriguez-Repiso, R. Setchi and J. L. Salmeron, "Modelling IT projects success with fuzzy cognitive maps," *Expert Systems with Applications*, pp. 32(2):543-559, 2007.
- [11] M. Hagiwara, "Extended fuzzy cognitive maps," in *IEEE International Conference*, 1992, March.
- [12] A. &. B. D. Collins, "Project success-A survey," Journal of Construction Research, pp. 5(2):211-231, 2004.
- [13] C. S. Lim and M. Z. Mohamed, "Criteria of project success: an exploratory re-examination," *International journal of project management*, pp. 17(4):243-248, 1999.
- [14] K. Crowston, H. Annabi, J. Howison and C. Masango, "Towards a portfolio of FLOSS project success measures. In Workshop on Open Source Software Engineering," in 26th International Conference on Software Engineering, Edinburgh, May,2004.
- [15] D. Dvir, S. Lipovetsky, A. Shenhar and A. Tishler, "In search of project classification: a non-universal approach to project success factors," *Research policy*, pp. 27(9):915-935, 1998.
- [16] A. Belout, "Effects of human resource management on project effectiveness and success: toward a new conceptual framework," *International Journal of Project Management*, pp. 16(1):21-26, 1998.
- [17] T. Cooke-Davies, "The "real" success factors on projects," *International journal of project management*, pp. 20(3):185-190, 2002.
- [18] R. Axelrod, Structure of Decision: The Cognitive Maps of Political Elites, Princeton, 1976.
- [19] C. Eden, "Analyzing cognitive maps to help structure issues or problems," *European Journal of Operational Research*, pp. 159(3):673-686, 2004.
- [20] B. Kosko, "Fuzzy cognitive maps," International journal of man-machine studies, pp. 24(1):65-75, 1986.
- [21] D. Kardaras and G. Mentzas, "Using fuzzy cognitive maps to model and analyze business performance assessment," in *Int. Conf. on Advances in Industrial Engineering– Applications and Practice II*, 1997, November.
- [22] M. Glykas, "Fuzzy cognitive strategic maps in business process performance measurement," *Expert Systems with Applications*, pp. 40(1):1-14, 2013.
- [23] G. Xirogiannis, M. Glykas and C. Staikouras, "Fuzzy cognitive maps in banking business process performance measurement," *Springer Berlin Heidelberg*, p. 161=200, 2010.
- [24] E. I. Papageorgiou, N. I. Papandrianos, G. Karagianni, G. C. Kyriazopoulos and D. Sfyras, "A Fuzzy Cognitive Map based tool for prediction of infectious Diseases," in *FUZZ-IEEE*, Korea, 2009.
- [25] E. I. Papageorgiou, "Fuzzy cognitive map software tool for treatment management of uncomplicated urinary tract infection," *Computer methods and programs in biomedicine*, pp. 105(3):233-245, 2012.

- [26] M. E. Chen and Y. P. Huang, "Dynamic fuzzy reasoning model with fuzzy cognitive map in Chinese chess," in *IEEE*, 1995, November.
- [27] O. Motlagh, Tang, S. H., N. Ismail and A. R. Ramli, "An expert fuzzy cognitive map for reactive navigation of mobile robots," *Fuzzy Sets and Systems*, 2012, pp. 201:105-121.
- [28] C. D. Stylios, V. C. Georgopoulos, G. A. Malandraki and S. Chouliara, "Fuzzy cognitive map architectures for medical decision support systems," *Applied Soft Computing*, 2008, pp. 8(3):1243-1251.
- [29] V. C. Gerogiannis, S. Papadopoulou and E. I. Papageorgiou, "Identifying Factors of Customer Satisfaction from Smartphones: A Fuzzy Cognitive Map Approach," in International Conference on Contemporary Marketing Issues (ICCMI), 2012.
- [30] V. K. Mago, H. K. Morden, C. Fritz, T. Wu, S. Namazi, P. Geranmayeh, ... and V. Dabbaghian, "Analyzing the impact of social factors on homelessness: a Fuzzy Cognitive Map approach," *BMC Med. Inf. & Decision Making*, 2013, pp. 13,94.
- [31] P. Szwed and P. Skrzyński, "A new lightweight method for security risk assessment based on fuzzy cognitive maps," *International Journal of Applied Mathematics and Computer Science*, 2014, pp. 24(1):213-225.
- [32] I. K. Lee, H. S. Kim and H. Cho, "Design of activation functions for inference of fuzzy cognitive maps: application to clinical decision making in diagnosis of pulmonary infection," *Healthcare informatics research*, 2012, pp. 18(2):105-114.
- [33] T. Guerram, R. Maamri, Z. Sahnoun and S. Merazga, "Qualitative modeling of complex systems by neutrosophic cognitive maps: application to the viral infection," in *International Arab Conference on Information Technology*, 2010.
- [34] M. A. William, A. V. Devadoss and J. J. Sheeba, "A study on Neutrosophic cognitive maps (NCMs) by analyzing the Risk Factors of Breast Cancer," *International Journal of Scientific & Engineering Research*, 2013, p. 4(2).
- [35] A. Kalaichelvi and L. Gomathy, "Application of neutrosophic cognitive maps in the analysis of the problems faced by girl students who got married during the period of study," *Int. J. of Mathematical Sciences and Applications*, 2011,p. 1(3).
- [36] A. V. Devadoss, M. C. J. Anand and A. Felix, "A Study on the Impact of Violent Video-Games playing among Children in Chennai using Neutrosophic Cognitive Maps (NCMs)," *International Journal of Scientific & Engineering Research*, 2012, p. 3(8).
- [37] S. Pramanik and S. Chackrabarti, "A Study on Problems of Construction Workers in West Bengal Based on Neutrosophic Cognitive Maps," *International Journal of Innovative Research in Science, Engineering andTechnology*, 2013, p. 2(11).
- [38] W. B. Vasantha Kandasamy, F. Smarandache, Fuzzy Cog-

nitive Maps and Neutrosophic Cognitive Maps, Xiquan, Phoenix, 211 p., 2003.

Received: May 4, 2016. Accepted: July 2, 2016