#### Higgs-Tquark NJL 3-State System at LHC (for Higgs) and at Fermilab (for Tquark)

Frank Dodd (Tony) Smith, Jr. - 2018

#### Abstract:

E8 Physics (viXra 1804.0121) views Higgs as a Nambu-Jona-Lasinio (NJL) type Truth Quark -Truth antiQuark Condensate with 3 mass states for Higgs and Truth Quark: Low-mass - 125 GeV Higgs and 130 GeV Truth Quark; Middle-mass - 200 GeV Higgs and 174 GeV Truth Quark; High-mass - 240 GeV Higgs and 220 GeV Truth Quark. This paper is about observations of Higgs and Truth Quark mass states and data analysis such as histogram Error Bars and Bin Widths.

#### Table of Contents:

Abstract and Table of Contents ... page 1

LHC Higgs and Fermilab Truth Quark Experiments ... page 2

Consensus View v. E8 Physics View ... page 3

LHC and Higgs ... page 4

CMS PAS HIG-17-01 Higgs -> ZZ\* -> 4I histogram ... page 4 Consensus or E8 Physics View: What difference does it make ? ... page 9 ATLAS-CONF-2017-058 excess ... page 10 ATLAS 2011-2012 Higgs -> ZZ\* -> 4I histogram ... page 11

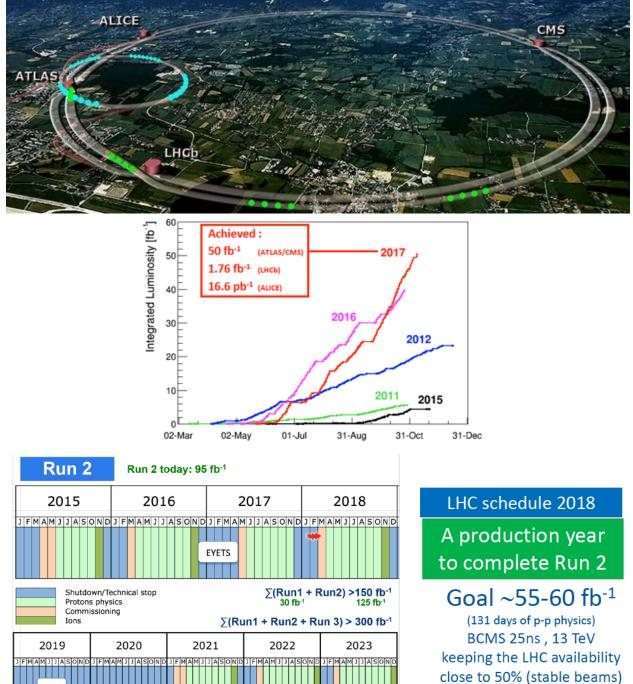
Fermilab and Truth Quark ... page 12 CDF 1994 and D0 1997 semileptonic histograms ... pages 13-14 Some Relevant Experiments ... pages 15-28 Varnes thesis ... pages 20-25

Implications for Future Experiments ... page 29

Why did Fermilab dismiss Low and High Mass Truth Quark States ? ... page 30

#### LHC Higgs and Fermilab Truth Quark Experiments

Now (2018) Fermilab is no longer doing Truth Quark Experiments but the LHC is still doing Higgs Experiments: On 28 Feb 2018 the 133rd LHCC Meeting - OPEN Session - presented slides: LHC Machine Status Report - Markus Zerlauth -



LS2

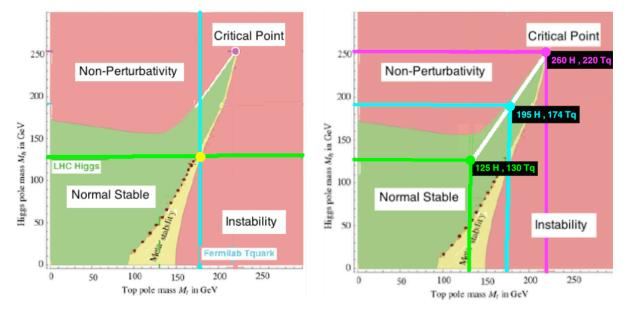
#### LHC and Fermilab Consensus View:

there is 1 Higgs at 125 GeV there is 1 Truth Quark at 174 GeV

E8 Physics View: Higgs and Truth Quark = 3-Mass-State Nambu-Jona-Lasinio System:

Higgs at 125 GeV and Truth Quark at 130 GeV Higgs at 195 GeV and Truth Quark at 174 GeV Higgs at 260 GeV and Truth Quark at 220 GeV

Here are Higgs Mass - Truth Quark Mass Phase Diagrams with Normal Stable Region in green Non-Perturbative Region in upper part of red region Vacuum Instability Region in right side of red region Vacuum Metastable Region in yellow Critical Point at HIggs Mass = Higgs VEV



Phase Diagram on the left shows Consensus View with one Mass State Higgs = 125 GeV and Truth Quark = 174 Gev predicting a Metastable Vacuum.

Phase Diagram on the right shows the E8 Physics View that the Higgs and Truth Quark form a 3-Mass-State Nambu-Jona-Lasinio System with

125 GeV Higgs and 130 GeV Truth Quark in the Normal Stable Region 195 GeV Higga and 174 GeV Truth Quark on Boundary of NonPerturbative Region 260 GeV Higgs and 220 GeV Truth Quark at Critical Point

#### Has the LHC seen 3 Higgs Mass States of E8 Physics?

Has Fermilab seen 3 Truth Quark Mass States of E8 Physics?

#### As to the LHC and 3 Higgs Mass States of E8 Physics:

CMS PAS HIG-16-041 (2017/04/13) says

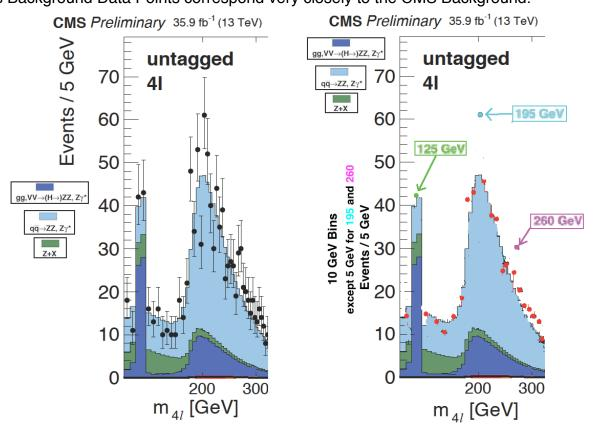
"... The **H** -> **ZZ** -> 4I decay channel (I = e, mu) has a large signal-to-background ratio due to the complete reconstruction of the final state decay products and excellent lepton momentum resolution ...".

**CMS** gives a histogram for the H -> ZZ -> 4I channel in CMS PAS HIG-17-012 (2017/12/08) "... analysis is based on proton-proton collisions recorded by the CMS experiment at the CERN LHC in **2016** corresponding to an integrated luminosity of 35.9 fb-1 at a center-of-mass energy of 13 TeV ... No significant excess of events is observed ... Figure 2: Distribution of the fourleptons invariant mass in untagged ... category ..."

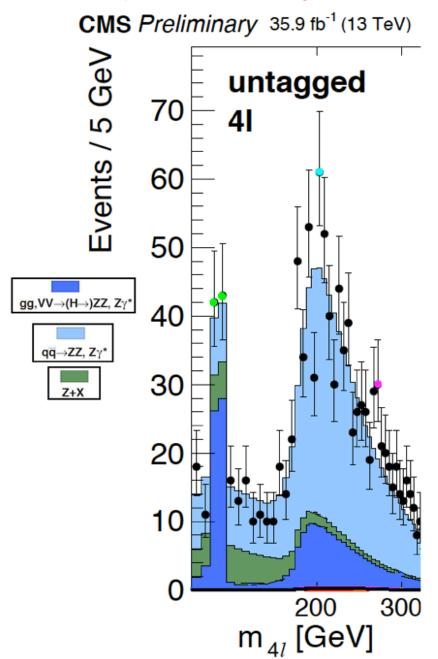
The CMS histogram (laft below) has 5 GeV Bins and clearly supports the Consensus View with two adjacent Bin Peaks at 125 GeV

and everything else appearing only as a Forest of Data Points and Error Bars.

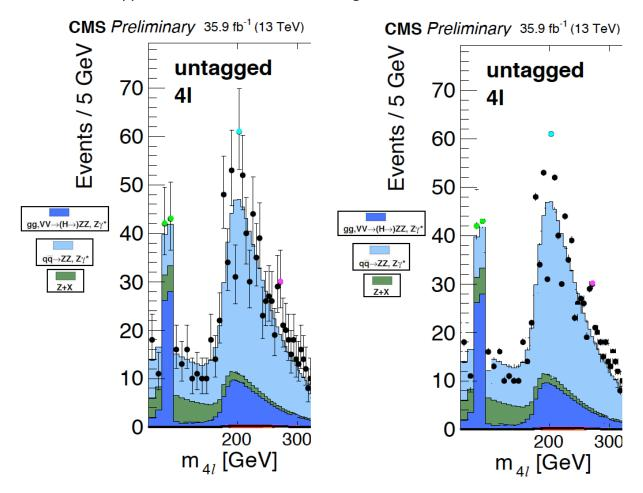
The histogram (right below) with exactly same data supports the E8 Physics View. It is the CMS histogram with modifications as to Error Bars and Bin Size. It clearly shows three Mass States for the Higgs: 125 GeV ; 195 GeV ; 260 GeV Its Background Data Points correspond very closely to the CMS Background.



If the 35.9 fb-1 of Data producing those histograms is (as would be expected) similar to the 50 fb-1 collected in 2017 and the 55-60 fb-1 expected to be collected in 2018 then BOTH THE CONSENSUS VIEW AND THE E8 PHYSICS VIEW ARE CONSISTENT WITH REASONABLE INTERPRETATIONS OF LHC DATA Here is a larger scale of the histogram supporting the Consensus View with Data Points at the 3 Higgs Mass States in question shown in color - green for 125 GeV, cyan for 195 GeV, and magenta for 260 GeV



The **first modification** I made was of the **Error Bars**. Tommaso Dorigo on 22 Dec 2011 put on his blog a post titled "Those Deceiving Error Bars" saying "... If we observe N, that measurement has NO uncertainty: that is what we saw, with 100% probability ... I would be very happy ... if particle physics experiments turned away from the sqrt(N) error bars and adopted ... box uncertainties ... in line with ... "Brazil-bands" ...". In this paper I am not going to try to do box uncertainties like Brazil-bands but I am going to **do away with Deceiving Error Bars**.



Here is what happens when the Error Bars are gone:

The 125 GeV Higgs is still clearly there and the Forest of Error Bars is gone but the **Data Points for all but 125 GeV still look like Shotgun Scatter** so the 195 GeV and 260 GeV Higgs Data Points still seem to be random fluctuations.

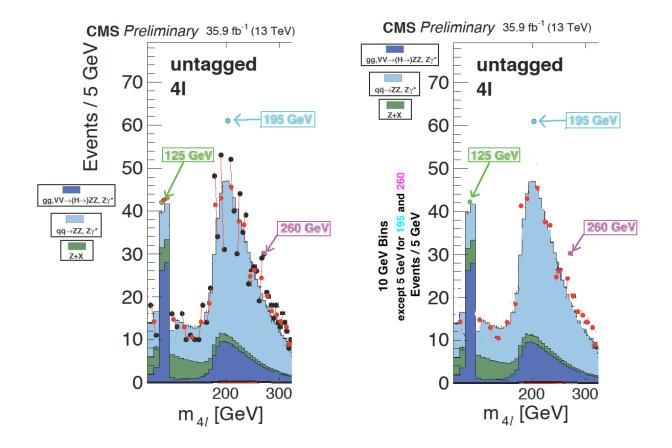
Consider the effects of the 5 GeV Bin Size. Tommaso Dorigo on 16 May 2011 put on his blog a post titled "Choose Bins Wisely" saying "... The only concern with too narrow bins is ...that random fluctuations might distract the user's attention from the important features of the distribution ... Let us see ... typical experimental cases ... [Case three]... Barely significant bump, small statististics ... Here I believe the narrowest binning is a bit extreme ...". Lubos Motl commented "... the main trade-off here is clear. If the bins are too wide, you lose the detailed information about the x-coordinates - the number of events / objects in each bin becomes too fluctuating ... "

In the CMS histogram it is clear that there are large fluctuations between adjacent bins so to smooth out that noisy variation between neighboring bins I merged adjacent **5 GeV bins to get 10 GeV bins** (except that I did not merge the 195 GeV and 260 GeV bins)

#### Here are the results of merging from 5 GeV Bins to 10 GeV Bins.

The red lines connect the Data Points of the merged bins

and the new Data Points (red dots) are at the midpoints of the connecting lines:



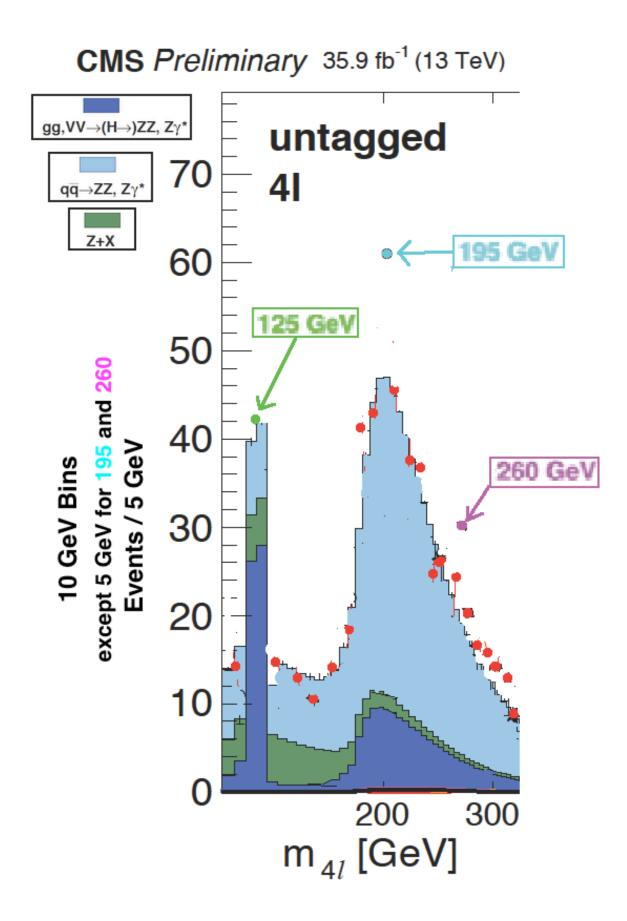
The histogram (right above) with modifications as to Error Bars and Bin Size but exactly the same Data shows clearly shows Background very closely to CMS and 3 E8 Physics Mass States for the Higgs: 125 GeV ; 195 GeV ; 260 GeV

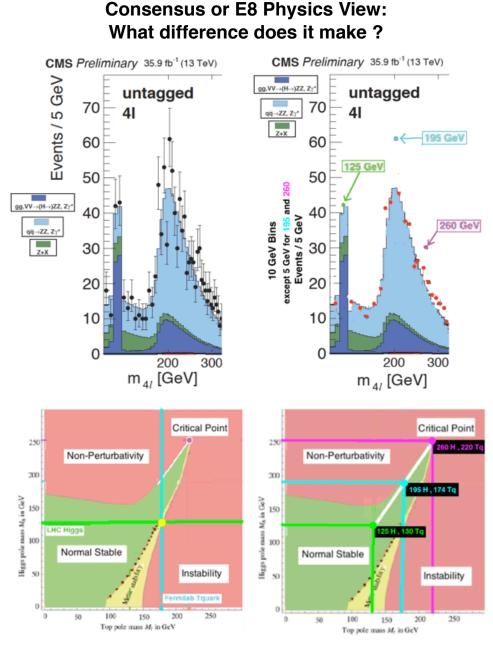
#### Therefore:

although LHC results are consistent with the Consensus View,

#### the LHC results are also consistent with the E8 Physics View

Here is a larger scale of the Modified histogram supporting the E8 Physics View



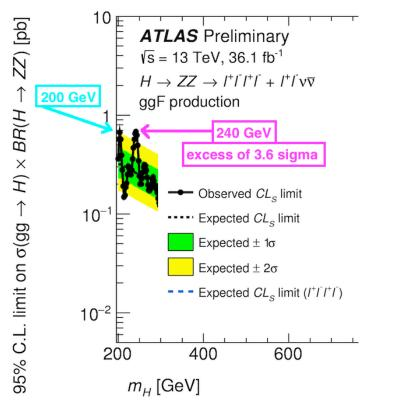


#### If the Consensus View is correct, then Our Universe is Metastable.

If the Alernative View is correct, then we live in a Normal Stable Ground State and there is a clear path to studying New Phenomena at Higher Energies: at the Non-Perturbative Boundary the Compositeness of NJL Higgs is manifest as is the structure of (4+4)-dim Kaluza-Klein Spacetime M4 x CP2 (M4 is Minkowski and CP2 = SU(3) / SU(2)xU(1) is Internal Symmetry Space) at and beyond the Critical Point the Higgs mechanism no longer gives mass to particles so we will enter a Massless Realm in which such things as the Kobayshi-Maskawa matrix will be radically changed, possibly becoming like the Democratic Mixing Matrix described by Marni Sheppeard.

#### What about ATLAS LHC results ?

ATLAS analysis of Higgs -> ZZ\* -> 4I of 2016 LHC Data was in ATLAS-CONF-2017-058 saying: "... proton-proton collision data at a centre-of-mass energy of 13 TeV ...[with]... an integrated luminosity of 36.1 fb-1 collected ... during 2015 and 2016 at the [ LHC ]... excess ... observed ...around 240 ... GeV ... with local significance 3.6 sigma ... global significance is of 2.2 sigma in the range 200 GeV < mH , 1200 GeV ...</p>



...".

CMS disagrees with ATLAS. CMS PAS HIG-17-012 (2017/12/08) says "... based on ... LHC in 2016 ... in the mass range from 130 GeV to 3 TeV ... No significant excess of events is observed ...".

The CMS statement of "No significant excess" seems to me to be based on calculation of Global Significance with a Look Elsewhere Effect for the large range from 130 to 3000 GeV. Since E8 Physics and earlier LHC results had indicated possible excesses around 200 GeV and 250 GeV, it was wrong of CMS to apply such an LEE. For example, when ATLAS calculated a Global Significance with LEE for range of 200 to 1200 GeV it reduced the 3.6 sigma Local Significance to an insignificant 2.2 sigma Global Significance. Therefore:

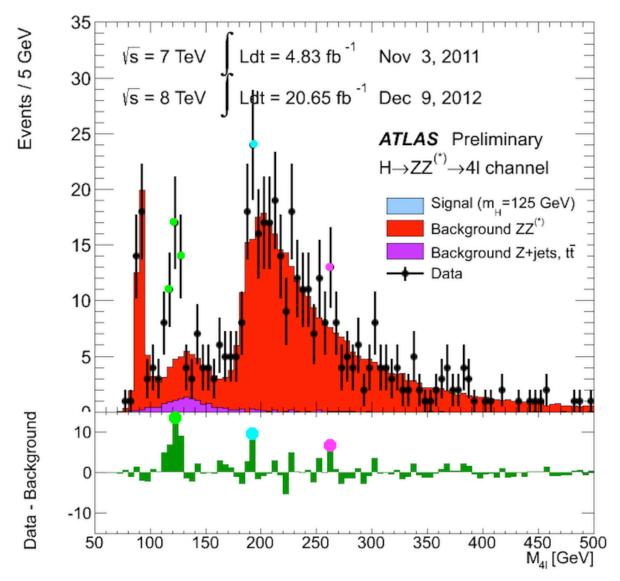
#### ATLAS sees a Higgs Mass State at 240 GeV

which is consistent with the CMS observation at 260 GeV and with E8 Physics.

As to the CMS observation at 195 GeV, it is borderline for ATLAS with lower limit of search range of 200 GeV. For the 2011-2012 LHC run at 7 TeV and TeV ATLAS produced an animated gif at

https://twiki.cern.ch/twiki/pub/AtlasPublic/HiggsPublicResults//4I-FixedScale-NoMuProf2.gif

of histograms for the H -> ZZ\* -> 4I channel including this histogram (frame 482) (I have added the green, cyan, and magenta indicator dots and colors of data dots)

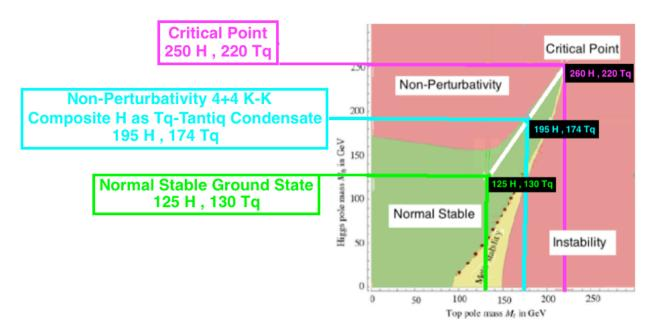


It is clear that back in 2012, well before 2015-2016, ATLAS saw indications of excesses at all 3 E8 Physics Mass States for the Higgs: 125 GeV ; 195 GeV ; 260 GeV so that it was clearly wrong of CMS to apply a 130 to 3000 GeV LEE effect to 2016 Data for Higgs Mass States around 195 GeV and 260 GeV.

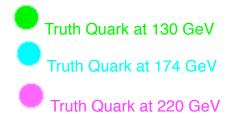
#### What about the Truth Quark ?

The Fermilab and LHC Consensus View is that there is one Truth Quark Mass State at 174 GeV and one Higgs Mass State at 125 GeV

#### The E8 Physics View is that Higgs and Truth Quark = 3-Mass-State Nambu-Jona-Lasinio System:

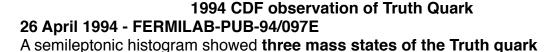


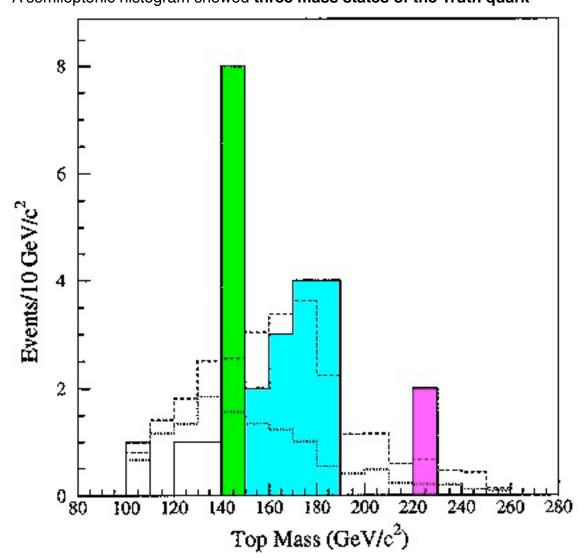
so even if the LHC is consistent with the E8 Physics View the E8 Physics View would be refuted if there were not 3 Truth Quark Mass States:



Although the Fermilab Consensus View has long been that there is only one Truth Quark Mass State and it is 174 GeV, my opinion is similar to my opinion about the LHC and Higgs:

#### there is a reasonable analysis of Fermilab data that supports 3 Truth Quark Mass States of E8 Physics





The green bar represents a bin in the **140-150 GeV** range consistent with the E8 Physics prediction of a Truth Quark Ground State around 130 GeV. This peak was rejected by CDF Fermilab on the (in my opinion spurious) grounds "... We assume the mass combinations in the 140 to 150 GeV/c^2 bin represent a statistical fluctuation since their width is narrower than expected for a top signal ...".

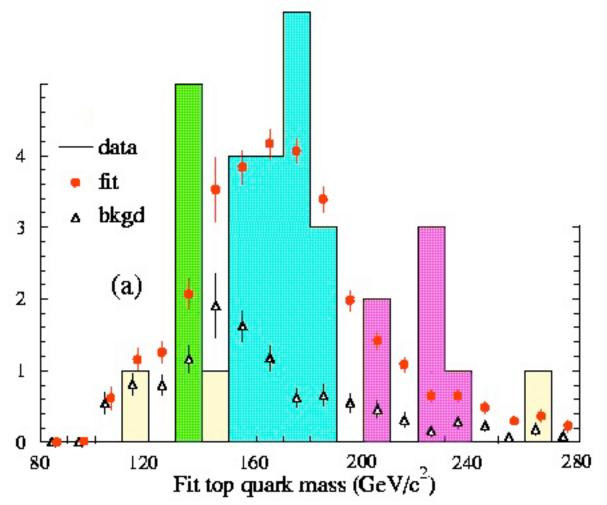
The cyan bar represents a broader peak in the **160-180 GeV** range consistent with the 174 GeV mass state of the Truth Quark that is accepted by the Consensus of the Physics Community as the one and only mass state of the Truth Quark.

The magenta bar represents a bin in the **220-230 GeV** range consistent with the E8 Physics prediction of a Truth Quark Ground State around 220 GeV. This peak was rejected by CDF Fermilab as too small (only 2 events) to be significant.

1997 D0 observation of Truth Quark

#### 1997 - D0 hep-ex/9703008

A semileptonic histogram also showed three states of the Truth Quark



Despite confirmation of the Truth Quark Ground State around 130-140 GeV by D0 Fermilab continued (and continues to the present day) to refuse to accept it.

Fermilab happily accepted the confirmation of the Truth Quark state around 174 GeV.

Despite D0 having 6 events (not just 2) for Truth Quark in the 200-240 GeV range Fermilab continued (and continues to the present day) to refuse to accept it.

In Tommaso Dorigo's blog entry "Proofread my PASCOS 2006 proceedings" 5 Sep 2007 particularly comment 11 (by me) and comment 13 (Tommaso's reply to 11): I asked: "... With respect to the CDF figure ...[and]... the D0 figure ... what are the odds of such large fluctuations [ green peaks ] showing up at the same energy level in two totally independent sets of data ? ...".

Tommaso replied: "... It is of the order of 4-sigma. ...".

Observations relevant to Truth Quark mass states have been made by experiments such as (descriptions from Wikipedia):

- ARGUS a particle physics experiment at the electron-positron collider DORIS II at DESY in Hamburg commissioned in 1982 operated until 1992.
- HERA DESY's largest synchrotron and storage ring for electrons and positrons began operation in 1990 - started taking data in 1992 - closed in 2007 detectors H1 and ZEUS
- FERMILAB site of Tevatron proton-antiproton collider at Batavia, Illinois -Tevatron was completed in 1983 and closed in 2011 detectors CDF and D0

LEP - electron-positron collider at CERN in Geneva used from 1989 until 2000

#### Here is a History of some Observations relevant to the Truth Quark in a Nambu-Jona-Lasinio 3-State System:

1988 - Tquark - Nir, Nuclear Physics B306 (1988) 14 -

**ARGUS** B-Bbar experiments set limits on the Mass of the Truth Quark, showing it to be between 43 GeV and 180 GeV, and likely to be between **83 GeV and 180 GeV**.

**1992 - Low-mass Tquark - Dalitz, Goldstein**, Phys. Lett. B 287 (1992) 225-230) -A simple idealized procedure is proposed for the analysis of individual top-antitop quark pair production and dilepton decay events, in terms of the top quark mass. This procedure is illustrated by its application to the CDF candidate event. If this event really represents top-antitop production and decay, then the top quark mass would be **131 +22 -11 GeV**.

**1993-Low-mass Tquark- Kondo, Chikamatsu, Kim** J. Phys. Soc. Japan 62: 1177-82 - the dilepton candidate found during the Fermilab 1988-89 run can be interpreted as from the top antitop pair

#### 1993 - Low-mass Tquark - Dalitz, Goldstein, hep-ph/9308345 -

"... Now that LEP experiments have measured with high accuracy many quantities related with the electroweak interactions, these measurements can be compared with the corrected theoretical predictions in order to draw some conclusions concerning the top quark and any other particles of high mass. ... With the LEP data updated to July 1992, Ellis et al. have given the value ...  $m_t = 124(27)$ GeV, (2.1) using  $\alpha_S$  ( $M_Z^2$ ) = 0.118(8).

...

One good ( $\mu^-e^+$ ) candidate event has ... been published by the CDF collaboration ...

A second ( $\mu e$ ) candidate was shown by the CDF collaboration in their report given at the November 1992 Chicago Meeting of the Division of Particles and Fields of the American Physical Society, although no measurement details were released.

It was well known at that meeting that the DO collaboration also had their first ( $\mu e$ ) candidate. Although the integrated luminosities IL are not known to us precisely, a value of about 20  $pb^{-1}$  for CDF (including IL=4.7  $pb^{-1}$  from their 1989 paper) and 10  $pb^{-1}$  for

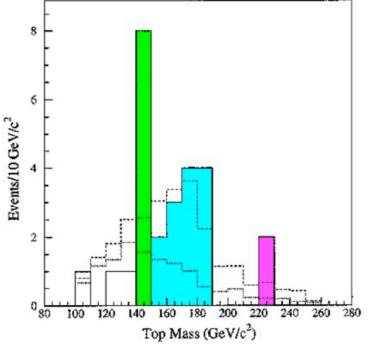
DO would appear plausible estimates, at least of the right order of magnitude. ... On the assumption that these three ( $\mu e$ ) candidates do stem from top-antitop production, and that the integrated luminosity up to November 1992 was about 30  $pb^{-1}$ ,

the probability distribution for  $m_t$  ... peak is at **120 GeV**, the one-deviation limits being **109 and 135 GeV**. ... the peak value thus determined for  $m_t$  is not strongly dependent on our estimate for *IL*, nor on the number of  $\mu e$  events. ...".

#### 1994 - Low-mass Tquark - 4 April - Abachi et al -

We have searched for evidence of top quark production in  $pp^-$  collisions at  $\sqrt{s} = 1.8$  TeV using the **D0** detector at the Fermilab Tevatron collider. ... We discuss the properties of an event for which expected backgrounds are small ... it is a dilepton e-mu event in a relatively low background region with a likelihood distribution that is maximized for a Tquark mass of about **145 GeV/c^2**.

**1994 - Low, Middle, High-mass Tquark** - 26 April - **FERMILAB-PUB-94/097-E** - A semileptonic histogram showed **all three states of the T-quark**:



The green bar represents a bin in the **140-150 GeV** range containing Semileptonic events considered by me to represent the Truth Quark. The cyan bar represents a broader peak in the **160-180 GeV** range that includes the 174 GeV Truth Quark at the Triviality Boundary of the H-Tq System. The magenta bar represents a bin in the **220-230 GeV** range of the Truth Quark at the Critical Point of the Higgs - Truth Quark System. **1995 - Middle-mass Tquark** - **CDF** hep-ex/9503002 analyzing about 50 pb-1 of data, mostly Semileptonic events gets a T-quark mass of about **176 GeV** 

# **1995 - Middle-mass Tquark - D0** hep-ex/9503003 - analyzing about 50 pb-1 of data, mostly Semileptonic events gets a T-quark mass of about **199 GeV**

#### 1995 - Low, Middle-mass Tquark - Dalitz, Goldstein hep-ph/9506232 -

analyze the recent seven L(+/-)4jet events and, in accord with CDF, get a mass estimate of about **175 GeV** for those events. Their analysis of e(+/-)mu(+/-)2jet events gives a somewhat lower peak t-quark mass (about **156 GeV**). When they consider the CDF event 45047/104393 to be a dilepton event with both leptons hard, and combining two jets into a single jet, they get a good fit as a t-tbar event with t-quark mass **136 (+18 -14) GeV**.

**1995 - Low-mass** Tquark -**Kondo** Oral History Interview by K. Staley 10 October 1995 - the dilepton candidate found during the Fermilab 1988-89 run could be reconstructed as decay of a top-antitop pair with top mass of around **130 GeV/c2** with a very broad error.

#### 1996 - Low-mass Tquark - Goldstein hep-ph/9611314 -

Top-antitop quark pairs produced at the Tevatron have a sizeable spin correlation. That correlation feeds into the angular distribution of the decay products, particularly in the dilepton channel. Including the expected correlation in an overall analysis of a handful of actual dilepton events continues to favor a lower top mass (centered on **155 GeV**) than the single lepton events.

#### 1996 - Low, Middle-mass Tquark - Heinson hep-ex/9601006 -

results on top quark physics from the DZero collaboration since the discovery of the top quark in March 1995 with about 50 pb^(-1) of data from 1992 to 1995: For Semi-Leptonic Lepton + Jets events: Mt = 199 + 24 - 30 GeV; For Dilepton events: Mt = 145 + -32 GeV.

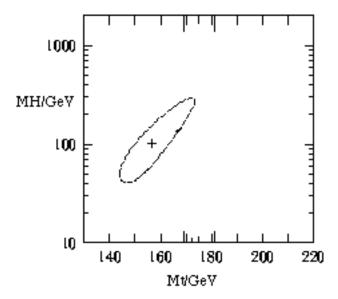
#### 1996 - Low, Middle-mass Tquark - Campagnari, Franklin hep-ex/9608003 -

For Semi-Leptonic Lepton + Jets events: CDF kinematic result: Mt = 180 + -12(stat) (+19/-15)(syst) GeV;CDF mass reconstruction result: Mt = 176 + -9 GeV;D0 mass reconstruction result: Mt = 170 + -18 GeV.For Dilepton events: CDF kinematic result: Mt = 159 (+24/-22)(stat) + -17(syst) GeV;D0 mass reconstruction result: Mt = 145 + -25(stat) + -20(syst) GeV.

#### 1996 - Low-mass Tquark - Dittmaier, Schildknecht

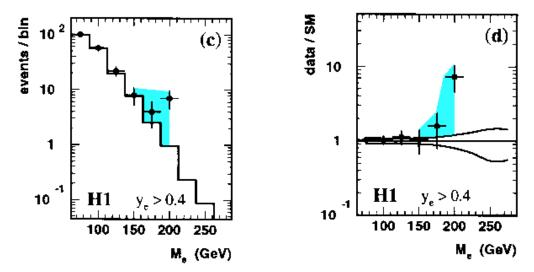
hep-ph/9609488 -

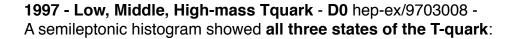
implications of 1996 electroweak data on the Higgs and T-quark masses - If the LEP value of the Weinberg angle s2w = 0.23200 is used, and the SLD value s2w = 0.23165 is excluded then, approximately, Mt = **155 GeV** and MH = **100 GeV**:

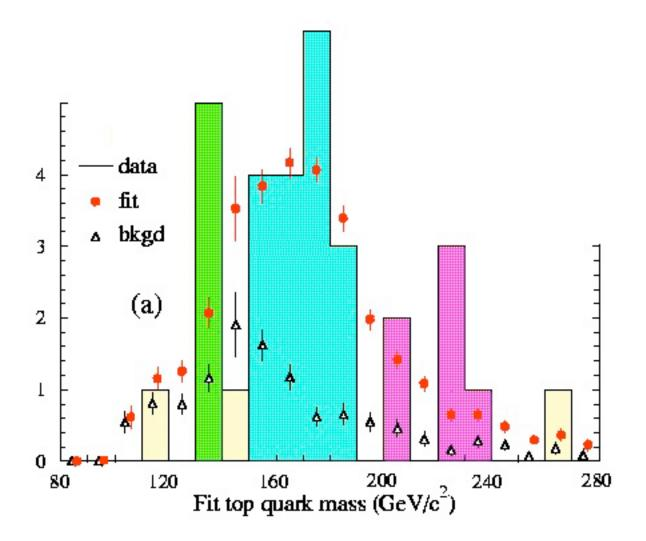


#### 1997 - Middle-mass Tquark - HERA H1 hep-ex/9702012 -

The following histograms show that the HERA H1 events begin to appear with unusual frequency at the **150-200 GeV** and compare the HERA H1 observed data with the 1-sigma deviation line from the standard NC DIS expected data







It was not only consistent with the 3 Truth Quark Mass States of E8 Physics but also with the CDF 1994 semileptonic histogram of **FERMILAB-PUB-94/097-E** 

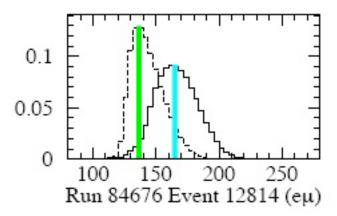
Although Fermilab Consensus then and now was and is that the green low-mass state does not exist and is only a statistical fluctuaion, Tommaso Dorigo said that the odds of having both CDF and D0 seeing what they saw in those two histograms

are 4 -sigma

### **1997 - Low, Middle, High-mass Tquark - Varnes** U. C. Berkeley Ph.D. Thesis FERMILAB-THESIS-1997-28

https://www-d0.fnal.gov/results/publications\_talks/thesis/varnes/thesis.ps In his 1997 Ph.D. thesis Erich Ward Varnes (page 159) said:

"... distributions for the dilepton candidates. For events with more than two jets, the dashed curves show the results of considering only the two highest ET jets in the reconstruction ...

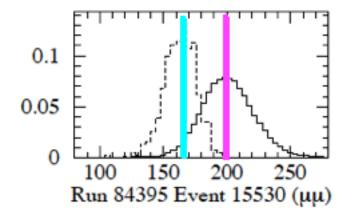


..." (colored bars added by me)

The event for all 3 jets (solid curve) seems to me to correspond to decay of a middle (cyan) T-quark state with one of the 3 jets corresponding to

decay from the Triviality boundary to the Normal Stable Region (green) T-quark state, whose immediately subsequent decay corresponds to the 2-jet (dashed curve) event at the low (green) energy level.

In the Varnes thesis there is one dilepton event with 3 jets (solid curve)



that seems to me to correspond to decay of a high (magenta) T-quark state with one of the 3 jets corresponding to

decay from the Critical Point down to the Triviality Boundary (cyan) T-quark state, whose immediately subsequent decay corresponds to the 2-jet (dashed curve) event.

Dilepton data are described by Erich Ward Varnes in Chapter 8 of his 1997 UC Berkeley PhD thesis about D0 data at Fermilab:

"... there are six t-tbar candidate events in the dilepton final states ... Three of the events contain three jets, and in these cases the results of the fits using only the leading two jets and using all combinations of three jets are given ...".

There being only 6 dilepton events in Figure 8.1 of Varnes's PhD thesis

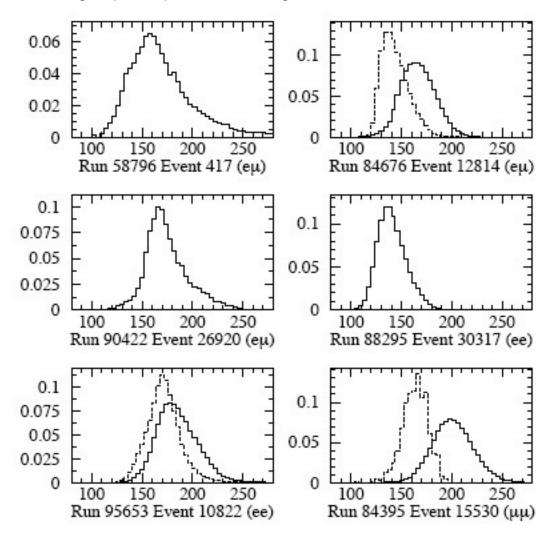


Figure 8.1:  $W(m_t)$  distributions for the dilepton candidates. For events with more than two jets, the dashed curves show the results of considering only the two highest  $E_T$  jets in the reconstruction.

it is reasonable to discuss each of them, so (mass is roughly estimated by me looking at the histograms) here they are:

Run 58796 Event 417 ( e mu ) - 2 jets - 160 GeV Run 90422 Event 26920 ( e mu ) - 2 jets - 170 GeV Run 88295 Event 30317 ( e e ) - 2 jets - 135 GeV Run 84676 Event 12814 ( e mu ) - more than 2 jets - 165 GeV highest 2 jets - 135 GeV Run 95653 Event 10822 ( e e ) - more than 2 jets - 180 GeV - highest 2 jets - 170 GeV Run 84395 Event 15530 ( mu mu ) - more than 2 jets - 200 GeV -

highest 2 jets - 165 GeV

In terms of 3 Truth Quark mass states - High around 220 GeV or so -Middle around 174 GeV or so - Low around 130-145 GeV or so - those look like:

```
Run 58796 Event 417 ( e mu ) - direct 2-jet decay of Middle
Run 90422 Event 26920 ( e mu ) - direct 2-jet decay of Middle
Run 88295 Event 30317 ( e e ) - direct 2-jet decay of Low
Run 84676 Event 12814 ( e mu ) - decay of Middle to Low then 2-jet decay of Low
Run 95653 Event 10822 ( e e ) - decay of High to Middle then 2-jet decay of Middle
Run 84395 Event 15530 ( mu mu ) - decay of High to Middle then 2-jet decay of Middle
```

The 1997 UC Berkeley PhD thesis of Erich Ward Varnes says:

"... the leptonic decays of the t tbar events are divided into two broad categories: the lepton plus jets and dilepton channels.

The former has the advantage of a large branching ratio, accounting for about 30% of all t tbar decays, with the disadvantage that electroweak processes or detector misidentification of fina-state particle can mimic the t tbar signal relatively frequently. Conversely,

the dilepton channels have lower backgrounds, but account for only 5% of all decays.

The kinematic selection of dilepton events is summarized in Table 5.2 ...

	ee	ee eµ			
Leptons	$E_T > 20 \text{ GeV}$	$E_T(e) > 15 \text{ Gev}, p_T(\mu) > 15 \text{ GeV/c}$	$p_T(\mu) > 15 \text{ GeV/c}$		
	$ \eta  < 2.5$	$ \eta(e)  < 2.5$			
Jets	$\geq 2$ with $E_T > 20$ GeV and $ \eta  < 2.5$				
$\not\!$	> 25  GeV	$\not\!$	N/A		
		$E_T^{cal} > 10 \text{ GeV}$			
$H_T^c$	> 120  GeV	> 120  GeV	> 100  GeV		

•••

In the dilepton channels, one expects the final state to consist of two charged leptons, two neutrinos, and two b jets (see Fig. 6.1)

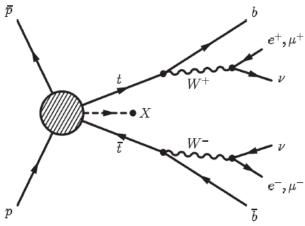


Figure 6.1: Schematic representation of  $t\bar{t}$  production and decay in the dilepton channels.

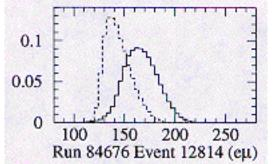
so that the final state is completely specified by knowledge of the energy four-vectors of these six particles ... there are ... kinematic constraints:

The invariant mass of each lepton and neutrino pair is equal to the W mass.

The masses of the reconstructed t and tbar in the event are equal.

•••

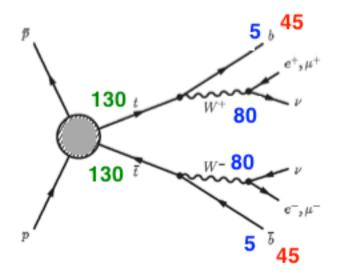
Figure 8.1: W(mt) distributions for the dilepton candidates. For events with more than two jets, the dashed curves show the results of considering only the two highest ET jets in the reconstruction ...



Run 84676 Event 12814					z vertex: -6.17 cm		
Object	E	$E_x$	$E_y$	$E_z$	$E_T$	$\eta$	$\phi$
Electron	81.3	-75.4	-1.1	-30.2	74.5	-0.39	3.16
Muon	30.2	-25.2	10.6	-12.8	27.4	-0.45	2.75
$E_T$	-	62.0	5.2	-	62.3	-	0.08
Jet 1	93.8	38.0	-83.7	-15.6	91.9	-0.17	5.14
	(95.9)	(38.9)	(-85.6)	(-16.0)	(94.0)		
Jet 2	37.8	13.9	32.3	-11.2	35.2	-0.31	1.17
	(38.8)	(14.2)	(33.1)	(-11.4)	(36.0)		
Jet 3	31.4	-1.6	28.6	11.6	28.7	0.39	1.63
	(32.2)	(-1.6)	(29.3)	(11.9)	(29.4)		

...".

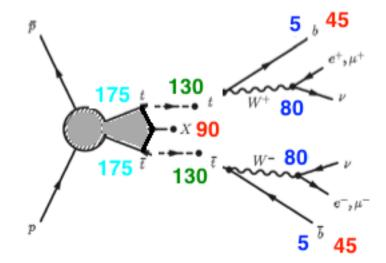
If the t and tbar are both in the 130 GeV mass state then the decay is simple with 2 jets:



and both jets are highly constrained as being related to the W - b decay process so it is reasonable to expect that the 130 GeV decay events would fall in the narrow width of a single 10 GeV histogram bin.

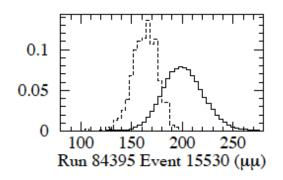
(In these two diagrams I have indicated energies only approximately for t and tbar mass states (cyan and green) and W and b-quark (blue) and jets (red). Actual kinematic data may vary from the idealized numbers on the diagrams, but they should give similar physics results.)

If the t and tbar are both in the 173 GeV mass state (as, for example, in Run 84676 Event 12814 (e mu) described above) the decay has two stages and 3 jets:



First, the 175 GeV t and tbar both decay to the 130 GeV state, emitting a jet. Then, the 130 GeV t and tbar decay by the simple 2-jet process.

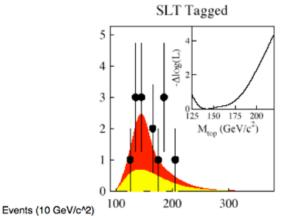
The first jet is a process of the Higgs - T-quark condensate system of E8 Physics and is not a W -b decay process so it is not so highly constrained and it is reasonable to expect that the 175 GeV decay events would appear to have a larger (on the order of 40 GeV) width. As to t and tbar being the high T-quark mass state (around 225 GeV) there would be a third stage for decay from 225 GeV to 175 GeV with a fourth jet carrying around 100 GeV of decay energy. In the Varnes thesis there is one dilepton event



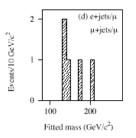
Run 84395 Event 15530					z vertex: 5.9 cm		
Object	E	$E_x$	$E_y$	$E_z$	$E_T$	$\eta$	$\phi$
Muon 1	68.6	-63.9	12.7	-21.4	65.1	-0.32	2.94
Muon 2	34.9	-16.0	31.0	1.9	34.9	0.05	2.05
₿ <sub>T</sub>	-	71.2	53.2	-	88.9	_	0.64
Jet 1	146.1	32.1	-98.2	-102.4	103.3	-0.88	5.03
	(153.5)	(33.8)	(-103.1)	(-107.6)	(108.5)		
Jet 2	35.1	-8.6	21.4	26.2	23.1	0.97	1.95
	(37.2)	(-9.1)	(22.7)	(27.7)	(24.5)		
Jet 3	47.1	-7.6	-16.8	43.0	18.4	1.58	4.29
	(52.3)	(-8.4)	(-18.6)	(47.8)	(20.5)		

that seems me to represent that third stage of decay from 225 GeV to 175 GeV. Since it is described as a 3-jet event and not a 4-jet event as I would have expected, my guess is that the third and fourth jets of my model were not distinguished by the experiment so that they appeared to be one third jet. 1998 - Low, Middle-mass Tquark - CDF hep-ex/9801014 -

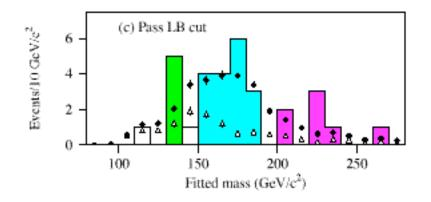
based on lepton + 4 jet events that were either SVX tagged, SVX double tagged, or untagged ... the top quark mass is **175.9 +/- 4.8(stat.) +/- 4.9(syst.) GeV/c^2** 14 SLT tagged events with no SVX tag ... give a Tquark Mass of **142 GeV (+33, -14)** 



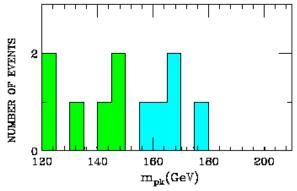
**1998 - Low, Middle, High-mass Tquark - D0** hep-ex/9801025 - 5 tagged lepton + jets give Tquark mass **130-150 GeV** for 3 of the events



of the total of 91 candidate events, 31 survived Chi-squared less than 10 cut and also survived the Low Bias selection cut, **all three Tquark states** observed:



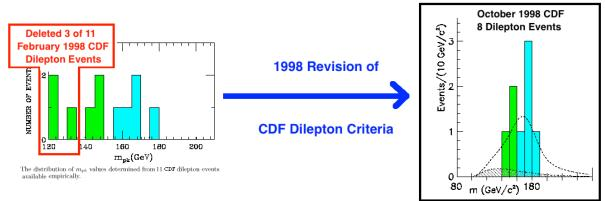
**1998 - Low, Middle-mass Tquark - Dalitz, Goldstein** hep-ph/9802249 -11 additional CDF dilepton events which have become available since the 1997 Electron-Photon conference in Hamburg are **Low and Middle-mass Tquark states**:



The distribution of  $m_{pk}$  values determined from 11  $\tt CDF$  dilepton events available empirically.

#### 1998 - Low, Middle-mass Tquark - CDF hep-ex/9810029 -

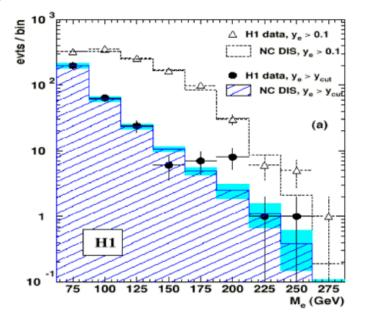
CDF "present[s] a new measurement of the top quark mass ... [that] supersedes [CDF's] previously reported result in the dilepton channel" which revision seems to me to be cutting the lowest 3 of the 11 original events



as part of a Fermilab policy of ignoring the Low-mass Tquark state.

## **1999 - Middle, High-mass Tquark - HERA H1, ZEUS** hep-ex/9910012 - The excess in the H1 data is still present at Me = **200 GeV** but has not been

corroborated by the 1997 data. Also ZEUS observes an excess at Mej > 200 GeV



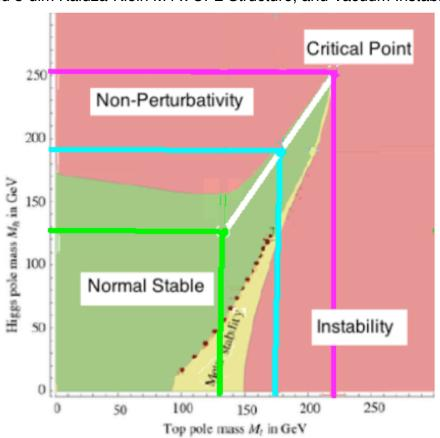
# What a 3-Mass-State NJL Higgs-Truth Quark System means for Future Experiments:

The Low-Mass States (Higgs 125 GeV, Tquark 130 GeV) are in the Normal Stable region of a Higgs Mass - Tquark Mass phase diagram.

#### Adding Energy moves the States up along the white line until it intersects the boundary of Normal Stability with Non-Perturbativity at which point are the Middle-Mass States (Higgs around 200 GeV, Tquark 174 GeV). Experiments in this region should tell us a lot about

Non-Perturbativity of Compositeness and 8-dim Kaluza-Klein M4 x CP2 Structure.

# Adding further Energy moves up along the white line to the Critical Point at the High-Mass States (Higgs around 250 GeV, Tquark 220 GeV).



Experiments in this region should tell us about the Critical Intersection of Normal Stability, Non-Perturbativity of Compositeness and 8-dim Kaluza-Klein M4 x CP2 Structure, and Vacuum Instability.

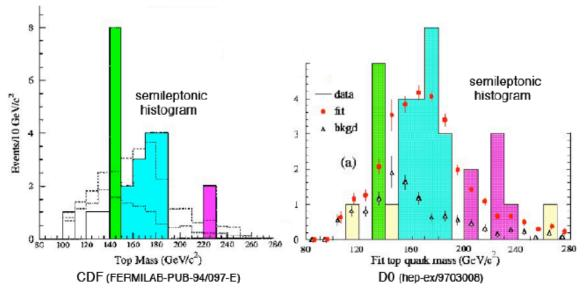
Adding Energy beyond the Critical Point will go into the Massless Realm of Unbroken Electroweak Symmetry where the Higgs Mechanism no longer gives Mass to Particles.

#### Why did Fermilab dismiss Low and High Mass Truth Quark States ?

The Truth Quark High Mass State peak in the 1994 CDF semileptonic histogram is low, only 2 events out of a total of 26, so they could be dismissed as insignificant, but the Truth Quark Low Mass State peak is not low (8 of 26 events) and should not be so easily dismissed by CDF. However, in 1994, CDF in FERMILAB-PUB-94/097-E did dismiss the Low Mass peak, saving merely

"... We assume the mass combinations in the 140 to 150 GeV/c<sup>2</sup> bin represent a statistical fluctuation since their width is narrower than expected for a top signal. ...". I strongly disagree with CDF's "statistical fluctuation" interpretation.

If it were merely a "statistical fluctuation" then it would have been highly improbable for the 1997 D0 semileptonic histogram to have shown a very similar Low Mass peak, but in fact a very similar Low Mass peak is what D0 did find in 1997:



For more detailed analysis of how Fermilab data over many years has supported the reality of three mass states of the Truth Quark, see viXra 1602.0319 . Fermilab's dismissal of the Low Mass Truth Quark peak around 130 GeV in its own data was not only a dismissal of my hep-ph/9301210 prediction but also a dismissal of other independent theoretical predictions of Truth Quark mass:

1982 - Inoue, Kakuto, Komatsu, and Takeshita in Aspects of Grand Unified Models with Softly Broken Suypersymmetry (Prog. Theor. Phys. 68 (1982) 927) relate supersymmetry to electro-weak symmetry breaking by radiative corrections and renormalization group equations, and find that the renormalization group equations have a fixed point related to a T-guark mass of about 125 GeV.

1983 - Alvarez-Gaume, Polchinski, and Wise in Nuclear Physics B221 (1983) 495-523 : "... The renormalization group equation ... tends to attract the top quark mass towards a fixed point of about 125 GeV ...". 1984 - Ibanez and Lopez in Nuclear Physics B233 (1984) 511-544 did supergravity calculations similar to Alvarez-Gaume, Polchinski, and Wise.

1993 - Chamseddine and Frohlich in hep-ph/9307209 : "... Connes ... non-commutative geometry [NCG] provides a geometrical interpretation of the Higgs field ... the only solutions ... occur in the narrow band ... Higgs mass 117.3 < mH < 142.6 GeV ... with ... corresponding top quark mass ... 146.2 < mt < 147.4 GeV ...". Later basic NCG calculation (see arXiv 1204.0328) indicated Tquark mass upper bound of sqrt(8/3) mW = 130 GeV .

The Renormalization Group and NCG predictions have been confirmed by the LHC 2016 run which showed not only the 125 GeV Higgs Mass State but also 3 Higgs Mass States corresponding to 3 Truth Quark Mass States including the Low Mass Truth Quark State dismissed by Fermilab.

Why would Fermilab dismiss the Low Mass Truth Quark peak in its own data, even though it had theoretical support from Renormalization Group and NCG, not to mention my isolated unconventional theory ?

To understand the hostility of Fermilab to a Low Mass Truth Quark State, you must look at the details of the process whereby Fermilab sought to discover the Truth Quark after CDF's 1988-89 run which produced a dilepton candidate event.

Kent Staley in "The Evidence for the Top Quark" (Cambridge 2004) said:

"... CDF searched for the top [quark] ... in ... the "dilepton" mode ...

CDF stopped taking data at the end of May 1989 ...

Kumi Kondo's Dynamical Likelihood Method ... would give a kinematical reconstruction of events and then calculate the likelihood of that reconstruction using the dynamics of the hypothesized decay process ... Kondo found that ... the lone dilepton candidate found during the 1988-9 run ... could be reconstructed with his method as the decay of a top-antitop pair, with a top mass of around 130 GeV/c2 ...

Goldstein, Sliwa, and Dalitz ... were trying to apply their method to the first CDF dilepton event, the same published e-mu event from the 1988-9 run that Kondo had analyzed ... In February 1992 ... Goldstein and Sliwa were invited to present their method ... at a meeting of the heavy flavors group (the precursor to the top group) ... Sliwa showed ... a bump ... at a top-quark mass of about 120 GeV/c2 ...

in May 1992 ... Goldstein, Sliwa, and Dalitz ... present[ed] ... analysis of data from ... 1988-9 ...[saying]... "The plots show very clearly a well separated enhancement around Mt = 135 GeV in the accumulated probability distributions, as expected by the Monte Carlo studies" ...

The top mass estimates from the Dalitz-Goldstein-Sliwa analysis ... consistently fell into the 130-140 GeV/c2 range ...

considerably lower than the later estimate of 174 GeV/c2

that appeared in CDF's paper claiming evidence for the top quark

•••

#### Then, a very strange thing happened: ...

New Scientist, dated June 27, 1992 ... announced ... "A claim that the top quark has been found is being suppressed by scientists at the Fermilab particle physics centre ... If Dalitz turns out to be correct ... the main credit for finding the particle will go to Dalitz, a scientist outside Fermilab ..." ... Dalitz, Goldstein, and Sliwa appeared in the article as a "rival group", the publication of whose paper CDF was "blocking", and the author reported Goldstein saying that he was "quite confident' that they have discovered the existence and the mass of the (Top) quark."

...

An article ... in the July 24 issue of Science ... recounted how the results of the Sliwa-Goldstein-Dalitz analysis were presented to CDF ...

Goldstein and Dalitz were subsequently excluded from CDF top group meetings ... CDF physicist... "Shochet says **CDF member Sliwa violated an unwritten code of ethics by sharing data with outsiders**."

•••

Sliwa denied that he had made substantive information about CDF's unpublished data available to Dalitz and Goldstein

•••

the unpleasant atmosphere generated by the controversy surrounding Sliwa's work hampered progress on the Dalitz-Goldstein-Sliwa method ...

Krys really never got the time of day after [the appearance of the articles in New Scientist and Science]...[He] took it very personally, and responded very personally

he was "spurned by the rest of the collaboration: because he was acting singly, and not in a larger collaboration" ...".

#### Tommaso Dorigo has written a book, "Anomaly"

(to be published by World on 5 Nov 2016),

that may give more details of the situation. He has blogged and commented on it over the past years (2006-2013), saying in part:

"... In **December 1988** a one-day workshop was organized in the Ramsey auditorium, the conference room at the basement floor of the Hirise, the main building of the Fermi National Accelerator Laboratory. The workshop was the first of a series of meetings that would take place in the course of the following few years, and it was specifically devoted to focused discussions on the top quark search, which was being performed independently by several groups of CDF physicists

...

one got the feeling that a well-defined strategy for the top search was missing. Indeed, back then it was not even clear to most CDF researchers that the main background to top production was constituted by events featuring a W boson together with hadronic jets produced by QCD radiation

•••

Finally, the time came for the talk by Kuni Kondo. Prof. Kondo was a Japanese physicist who led a sizable group of researchers from the University of Tsukuba. In his late fifties, he was lean, not tall, with black hair combed straight above an incipient baldness; he usually dressed in black or grey suits. He was a charming and very polite person, who spoke with a soft tone of voice and smiled a lot.

It looked like nothing could ever upset him.

Kondo had devised a very complex, deep method to discriminate top guark events from the background, based on an analysis approach he had dubbed "dynamical likelihood" which would become a sophisticated standard only a decade later, but which was taken with guite a bit of scepticism at the time; in private, guite a few of his American and Italian colleagues would even make silly jokes on it. The method consisted in constructing probability distributions for the observed kinematics of the events, which could then be used to derive the likelihood that the events were more signal-like or background-like.

It is ironic to think that nowadays all the most precise measurements of the mass of the top quark rely on the method called "matrix element", which is nothing but Kondo's original idea recast in the context of a measurement of the mass rather than the discrimination of a top signal. Kondo was way ahead of his time, and like most pioneers in science he did not have an easy life getting his work appreciated and accepted, in a situation dominated by a conservative mainstream.

It is by now four in the afternoon, and Kondo finally gives a full status report of his analysis. His presentation is thorough and yet almost unintelligible by a good half of his listeners; his analysis includes highly unorthodox and yet brilliant tricks, like taking a jet from one event and mixing it in with other jets in a different event to study the behaviour of some of his selection variables for background events. His colleagues listen in an atmosphere of disbelief mixed with awe. Despite the complexity of the material and the possibility to object on a hundred of details, no questions are asked.

As Kondo reaches the end of his talk, he concludes with a tone of voice just a millidecibel higher than the rest of his speech:

#### "And therefore", a pause, and then "I think we have discovered the top quark".

The audience remains silent.

The convener is a tall, lean guy with a sharp nose and a penetrating stare; he looks like an English gentleman from a XIXth century novel, especially thanks to his considerable aplomb. He is not impressed, and that much does show.

"Thank you very much Kuni. Is there any question ?", one, two, three, four,

"...No questions. Okay, thanks again Kuni. The next speaker is...".

In retrospect the convener's attitude and lack of consideration toward an esteemed colleague and a visitor from another country, who had brought to the experiment lots of resources and had contributed significantly to the detector construction, sounds at least rude and unjustified.

Still, back then CDF was not a place where people would exchange courtesies and compliments (it never was, in truth): there everybody had to work hard and the only way to earn the respect of colleagues was through the good physics output of one's analysis results. If your analysis methods were not considered publishable or your results were thought fallacious, you would be considered a potential threat to the good name of the experiment, and you would suffer little short than boycott.

But the way Kondo was treated was all flowers in comparison to what other physicists would experience, along the way to the top discovery

[1992] I had started working on CDF ... and I remember that one of the very first articles I read was the limit on top quark production where the famous dilepton ttbar candidate was mentioned. An event that is indeed most likely the first clear top-antitop decay detected in a particle physics experiment

Back then, Krisztof Sliwa analyzed the ttbar candidate by CDF in the dileptonic final state with an analysis called "neutrino weighting technique" which has later become a standard, and worked with Dalitz and Goldstein on a paper which was not authorized by the CDF collaboration

... CDF, as a collection of physicists, did feel betrayed by Chris Sliwa. I do not know how clear was the violation of internal rules of the experiment, but for sure that was the sentiment circulating those days in the corridors of the CDF trailers

....

there was this air of suspicion around in 1992

As if somebody had committed Heresy! ...".

#### Back in the 1990s, a very bad thing had happened:

Two issues had arisen:

1 - Physics Issue - Does the 130 GeV Truth Quark Low Mass State exist and did the Kondo and/or Sliwa-Goldstein-Dalitz Likelihood Method find it ?

2 - Bureaucratic Issue - Was Sliwa's sharing of CDF data with Goldstein and Dalitz a serious violation of an unwritten ethical code ?

Fermilab, as a large physics collaboration with power over jobs and funding, was in position to decide which of the issues should be pursued or suppressed.

It could have decided to pursue both issues, but it did not.

It decided to suppress the Physics Issue (and the Truth Quark Low Mass State) so that individual outsiders (and their ideas) would go away and only Fermilab consensus ideas would survive in the world of physics, and the Fermilab consensus was that the one and only Tquark Mass State, the 174 GeV Mass State, would be recognized in the world of physics.

It decided to pursue the Bureaucratic Issue because that allowed Fermilab to use its jobs-funding power to enforce its consensus view that the one and only Tquark Mass State was the 174 GeV Mass State.

#### So, instead of searching for Truth, Fermilab asserted its Power.

Regrettably, this is a common characteristic of Human Political Bureaucracies, as is exemplified by attacks on Snowdon and Assange as criminals for sharing Truthful Information with the public thus deflecting attention from the True Facts to details of Criminal Prosecution and instilling fear in others who might think about telling the Truth.

#### Now a quarter century later, a very good thing has happened:

In this case, suppression of the Physics Issue failed because:

#### the Physics Issue has been raised by the LHC 2016 run data which shows evidence of 3 Higgs Mass States which correspond to 3 Truth Quark Mass States and

the 3-Mass-State-Tquark should now be known by its true name:

#### the Truth Quark.